PERA SmartSave Deferred Compensation Plan

Second Quarter 2019 Plan Review June 30, 2019

Public Employees Retirement Association

for the Deferred Compensation Plan

Administered by:

Nationwide Retirement Solutions 10 W. Nationwide Boulevard 5-05-115X Columbus, OH 43215

Local Address:

3600 Rodeo Lane, Suite B1 Santa Fe, NM 87507

Table of Contents

Section	Topic	Page(s)
	Executive Summary	1
1	Participant Education Services	
	-Enrollment Activity	
	-Enrollment Activity Summary	2Á
	-New Enrollment Contributions by Investment Options	2Á
	-Investment Diversification - New Participants by Number of Funds	3Á
	-Investment Diversification - New Participants by Number of Asset Classes	4Á
	-Investment Diversification - New Participants Invested in LifeCycle Portfolios	5Á
	-Group Meetings	6-F€Á
	-Payout Activity	
	-Payout Activity Summary	11Á
	-Unforeseeable Withdrawal Activity	1FÁ
	-Lump Sum/Non-Systematic Withdrawal Activity - Total Requests	FGÁ
	-Systematic Withdrawal Distribution - Total Dollar Amounts	13
	-Systematic Withdrawal Distribution - Total Participants	13
	-Rollovers In - Total Dollar Amounts	14
	-Rollovers In - Total Participants	14
	-Rollovers Out - Total Dollar Amounts	15
	-Rollovers Out - Total Participants	15
	-All Loans - Total Dollar Amounts	16
	-All Loans - Total Participants -All Loans - Total Amount of Default Loans	16
	-All Loans - Total Number of Default Loans	17
	-General Purpose Loans - Total Dollar Amounts	17
	-General Purpose Loans - Total Porticipants	18
	-Residential Purchase Loans - Total Dollar Amounts	18
	-Residential Purchase Loans - Total Participants	19
	-Self Directed Brokerage Options - Total Dollar Amounts	19
	-Self Directed Brokerage Options - Total Participants	20 20
	-Participant Services	20
	-Participant Statements	21
	-VRU Utilization	21
	-Internet Utilization	22
	-Online Advice	22
	-Customer Service Utilization	23
	-Spanish Customer Service Utilization	23
	-Participant Statistics	
	-Average Participant Account Balance by Age Group	24
	-Participants with a Balance by Age Group	24
	-Average Annualized Participant Deferrals by Age Group	25
	-Participants Actively Deferring by Age Group	25
	-Participants with a Balance by Asset Range	26
	-Participants with Balance	26
	-Paycenters Participant Count	27-29
II	Fund Investments	
	-Assets and Contributions Summary	
	-Assets by Investment Carrier	30
	-Contributions by Investment Carrier	31
	-Assets by Asset Class Summary	32
	-Assets by Asset Class Detail	33-34
	-Contributions by Asset Class Summary	35
	-Contributions by Asset Class Detail	36-37
	-Investment Summary	
	-Investment Diversification - All Participants by Number of Funds	38
	-Investment Diversification - All Participants by Number of Asset Classes	39
	-Investment Diversification - All Participants Invested in LifeCycle Portfolios	40
	-Investment Performance - Total Return	41-43
	-Fee Summary	
	-Quarterly Fee Reconciliation	44

Executive Summary



2Q2019 Executive Summary

Important Plan Stats & Demographics

Current Assets: \$643,558,643 (see page 30)

Total Participants: 22,865 (see page 26)

Median Account Balance: \$6,211.44

Increased Contributions: 528 (see page 2)Reinstatements: 25 (see page 2)

Rollovers-In Activity: 30 new rollovers in representing \$699,948 (see page 14)
 Rollovers-Out Activity: 52 new rollovers out representing \$2,212,169 (see page 15)

• Loan Activity: 282 loans totaling \$2,041,686 approved (see page 16)

• UE Activity: 57 unforeseeable emergency requests totaling \$127,578 approved. (see page 11)

Lifecycle Funds: 591 new participants enrolled in the lifecycle portfolios. (see page 5)

70.73% of participants are diversified in 5 or more asset classes. (see page 39)

69.49% of participants use Lifecycle Funds to achieve this diversification.

(see page 40)

Enrollment Activities

• Nationwide representatives enrolled 714 employees during the quarter, conducted 229 workshops and held 475 individual meetings reaching approximately 2,918 employees.

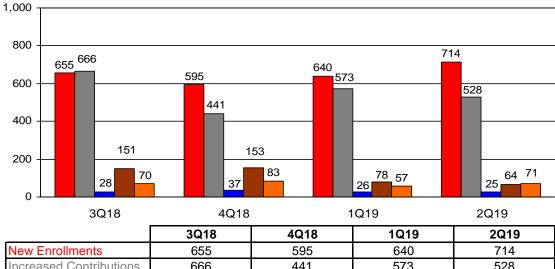
Upcoming Items

- Nationwide is working closely with Eide Bailly, LLC to kick off the FY19 audit
- Nationwide is working closely with NM PERA and Voya on the record keeper transition



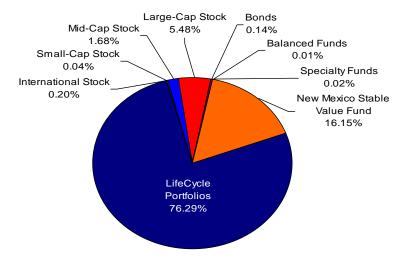
Enrollment Activity

Enrollment Activity Summary



Increased Contributions Reinstatements Decreases

New Enrollment Contributions by Investment Class



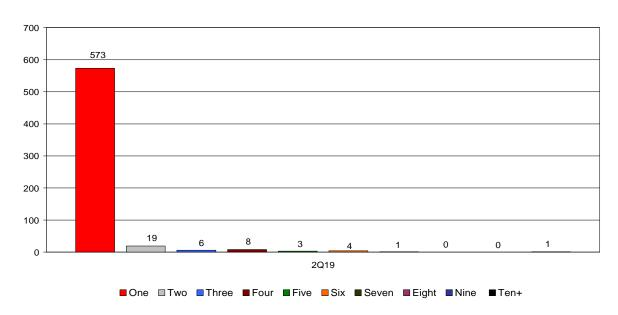
2Q19 New Enrollment

Investment Option	Contributions	%
LifeCycle Portfolios	\$193,506	76.29%
International Stock	\$516	0.20%
Small-Cap Stock	\$95	0.04%
Mid-Cap Stock	\$4,255	1.68%
Large-Cap Stock	\$13,893	5.48%
Bonds	\$345	0.14%
Balanced Funds	\$30	0.01%
Specialty	\$42	0.02%
New Mexico Stable Value Fund	\$40,966	16.15%
Total Investments	\$253,648	100%

^{*}There were 714 new enrollments signed and 615 new accounts that received first deferral by quarter end.

Enrollment Activity (continued)

Investment Diversification - New Participants by Number of Funds



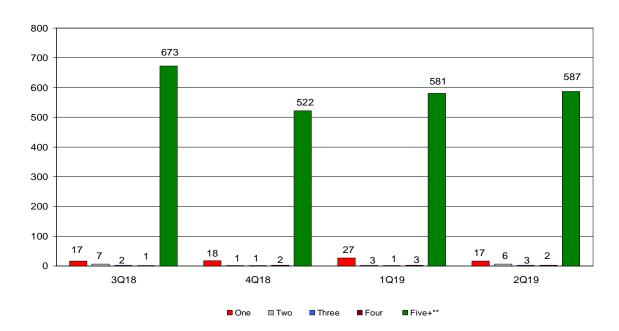
Number of Funds	# of Participants 3Q18	# of Participants 4Q18	# of Participants 1Q19	# of Participants 2Q19*
One	670	526	589	573
Two	10	4	13	19
Three	8	3	5	6
Four	1	3	4	8
Five	4	3	1	3
Six	3	2	0	4
Seven	1	0	0	1
Eight	0	0	1	0
Nine	2	0	1	0
Ten+	1	3	1	1
Total # of New Participants**	700	544	615	615

^{*}These numbers represent the new participants who deferred into the plan by June 30, 2019.

^{**}Total # of participants includes those using one or more LifeCycle Portfolios. One LifeCycle Portfolio equals one fund.

Enrollment Activity (continued)

Investment Diversification - New Participants by Number of Asset Classes



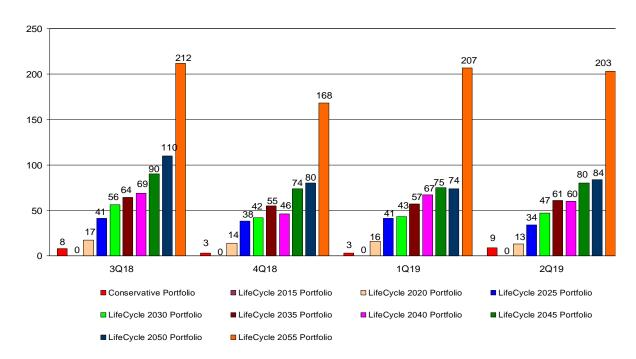
Number of Asset Classes	# of Participants 3Q18	# of Participants 4Q18	# of Participants 1Q19	# of Participants 2Q19*
One	17	18	27	17
Two	7	1	3	6
Three	2	1	1	3
Four	1	2	3	2
Five+	673	522	581	587
Total # of New Participants**	700	544	615	615

^{*}These numbers represent new participants who deferred into the plan by June 30, 2019.

^{**}Participants taking advantage of LifeCycle Portfolios are captured as investing in 5+ asset classes.

Enrollment Activity (continued)

Investment Diversification - New Participants Using LifeCycle Portfolios to Achieve Diversification

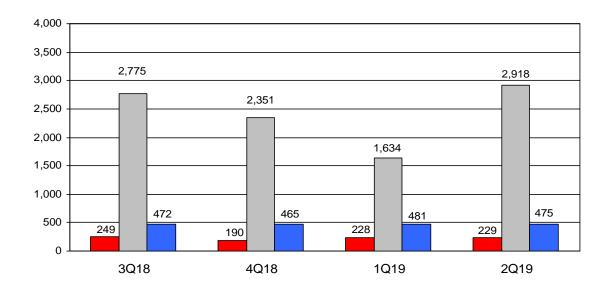


Fund	# of Participants 3Q18	# of Participants 4Q18	# of Participants 1Q19	# of Participants 2Q19*
Conservative Portfolio	8	3	3	9
LifeCycle 2015 Portfolio	0	0	0	0
LifeCycle 2020 Portfolio	17	14	16	13
LifeCycle 2025 Portfolio	41	38	41	34
LifeCycle 2030 Portfolio	56	42	43	47
LifeCycle 2035 Portfolio	64	55	57	61
LifeCycle 2040 Portfolio	69	46	67	60
LifeCycle 2045 Portfolio	90	74	75	80
LifeCycle 2050 Portfolio	110	80	74	84
LifeCycle 2055 Portfolio	212	168	207	203
Total # of New Participants*	667	520	583	591

^{*} Total reflects duplicate counts for participants invested in more than one LifeCycle Portfolio.

Group Meeting Activity

Summary Statistics



	3Q18	4Q18	1Q19	2Q19
Number of Group Meetings*	249	190	228	229
Total Attendance at Group Meetings**	2,775	2,351	1,634	2,918
Number of Individual Meetings	472	465	481	475

^{*}Number of Group Meetings has been adjusted to now reflect one meeting for both meeting presentations "Join It" and "Asset Allocation".

^{**}Total Attendance at Group Meetings has been adjusted to reflect the number of individuals attending each meeting which includes both presentations.

Group Meeting Activity (continued)

Second Quarter 2019 Scheduled Group Meetings

Entity/Agency City of Bloomfield	Department/ Meeting type Police	Location Bloomfield	Rep. Day	Week Ending 4/5/2019	Attended 9
City of Bloomfield City of Bloomfield	Administration	Bloomfield	Day	4/5/2019	4
City of Aztec	Administration	Aztec	Day	4/5/2019	4
Department of Corrections	Probation and Parole	Silver City	Miller	4/5/2019	4
Department of Health	Public Health	Silver City	Miller	4/5/2019	5
Environment Department		Silver City	Miller	4/5/2019	7
Administrative Office of the District Attorney	6th Judicial District Attorney	Silver City Silver City	Miller	4/5/2019	8
Administrative Office of the Courts Office of the Attorney General	6th Judicial District Court	Las Cruces	Miller Miller	4/5/2019 4/5/2019	2
Town of Mesilla	Utilities	Mesilla	Miller	4/5/2019	3
Bernalillo County	Treasurer	Albuquerque	Puckett	4/5/2019	5
Bernalillo County	Fire Command	Albuquerque	Puckett	4/5/2019	3
Central NM Community College	Health Fair - AM	Albuquerque	Puckett	4/5/2019	65
Central NM Community College	Health Fair - PM	Albuquerque	Puckett	4/5/2019	35
Santa Fe County Department of Transportation	New Employee Orientation New Employee Orientation	Santa Fe Santa Fe	Day Day	4/12/2019 4/12/2019	<u>8</u> 7
City of Santa Fe	New Employee Orientation	Santa Fe	Day	4/12/2019	18
Department of Corrections	Penitentiary of NM	Santa Fe	Day	4/12/2019	13
Department of Health	New Employee Orientation	Santa Fe	Day	4/12/2019	11
Department of Transportation	AM	Santa Fe	Day	4/12/2019	6
Department of Transportation	PM	Santa Fe	Day	4/12/2019	5
Taxation and Revenue Department	New Employee Orientation	Santa Fe	Day	4/12/2019	26
Department of Public Safety Administrative Office of the District Attorney	Retirement Seminar 6th Judicial District Attorney	Santa Fe th or Consequen	Day Miller	4/12/2019 4/12/2019	19 5
Administrative Office of the District Attorney Administrative Office of the Courts	6th Judicial District Attorney 6th Judicial District Court	th or Consequen	Miller	4/12/2019	3
Department of Health	Public Health	th or Consequen	Miller	4/12/2019	4
Department of Corrections	Roswell Correctional Facility	Roswell	Miller	4/12/2019	10
Chaves County	Administration	Roswell	Miller	4/12/2019	7
Chaves County	Detention	Roswell	Miller	4/12/2019	7
Bernalillo County	Fire Academy	Albuquerque	Puckett	4/12/2019	5
Department of Health	New Employee Orientation	Albuquerque	Puckett	4/12/2019	15 50
City of Albuquerque PERA	Retirement Seminar Retirement Seminar	Albuquerque Albuquerque	Puckett Puckett	4/12/2019 4/12/2019	50
Children Youth and Families Department	Retirement Seminal	Las Vegas	Day	4/19/2019	9
Highlands University		Las Vegas	Day	4/19/2019	3
Department of Corrections	Penitentiary of NM	Santa Fe	Day	4/19/2019	12
NM Behavioral Health Institute	New Employee Orientation	Las Vegas	Day	4/19/2019	21
NM Behavioral Health Institute		Las Vegas	Day	4/19/2019	4
Department of Health	Public Health	Socorro	Miller	4/19/2019	3
Administrative Office of the District Attorney Administrative Office of the Courts	7th Judicial District Attorney 7th Judicial District Court	Socorro Socorro	Miller Miller	4/19/2019 4/19/2019	6 2
Department of Public Safety	State Police	Socorro	Miller	4/19/2019	3
Administrative Office of the Courts	3rd Judicial District Court	Las Cruces	Miller	4/19/2019	11
Bernalillo County	Public Works	Albuquerque	Puckett	4/19/2019	3
Bernalillo County	New Employee Orientation	Albuquerque	Puckett	4/19/2019	30
Santa Fe County	New Employee Orientation	Santa Fe	Day	4/26/2019	6
City of Santa Fe	New Employee Orientation	Santa Fe	Day	4/26/2019	4
Department of Corrections Highlands University	Penitentiary of NM AM	Santa Fe Las Vegas	Day Day	4/26/2019 4/26/2019	17 5
Highlands University	PM	Las Vegas Las Vegas	Day	4/26/2019	3
State Personnel Office	Employee Onboarding	Santa Fe	Day	4/26/2019	47
Public Regulation Commission	Firefighter Academy	Socorro	Miller	4/26/2019	7
Office of the State Engineer		Roswell	Miller	4/26/2019	8
Children Youth and Families Department	Protective Services	Roswell	Miller	4/26/2019	3
Children Youth and Families Department	Juvenile Justice	Roswell	Miller	4/26/2019	3
Environment Department Department of Health	Support	Roswell Roswell	Miller Miller	4/26/2019 4/26/2019	3
Department of Transportation	Sunset	Roswell	Miller	4/26/2019	12
Human Services Department		Roswell	Miller	4/26/2019	6
Administrative Office of the Courts	Magistrate Court	Roswell	Miller	4/26/2019	7
Otero County	Roads	Alamogordo	Miller	4/26/2019	20
Otero County	Sheriff	Alamogordo	Miller	4/26/2019	4
Otero County	Detention	Alamogordo	Miller	4/26/2019	5
Otero County	Administration Magistrate Court	Alamogordo	Miller	4/26/2019	7
Administrative Office of the Courts Bernalillo County	Magistrate Court Treasurer	Bernalillo Albuquerque	Puckett Puckett	4/26/2019 4/26/2019	8 4
Division of Vocational Rehabilitation	DVR	Albuquerque	Puckett	4/26/2019	3
City of Albuquerque	Senior Affairs	Albuquerque	Puckett	4/26/2019	4
Administrative Office of the Courts Bernalillo County	Metropolitan Court Sheriff	Albuquerque Albuquerque	Puckett	4/26/2019 4/26/2019	<u>3</u>

Department of Corrections	Penitentiary of NM	Santa Fe	Day	5/3/2019	11
San Juan County	Administration	Aztec	Day	5/3/2019	9
City of Farmington	Retirement Seminar	Farmington	Day	5/3/2019	46
Energy Minerals and Natural Resources Department	Navajo Lake State Park	Navajo Lake	Day	5/3/2019	8
City of Las Cruces Bernalillo County	City Hall Human Resources	Las Cruces Bernalillo	Miller Puckett	5/3/2019 5/3/2019	25 3
Department of Transportation	State personnel Office - Onboarding	Albuquerque	Puckett	5/3/2019	16
Bernalillo County	Sheriff	Albuquerque	Puckett	5/3/2019	2
City of Albuquerque	Police	Albuquerque	Puckett	5/3/2019	2
Santa Fe County	New Employee Orientation	Santa Fe	Day	5/10/2019	8
Department of Transportation	New Employee Orientation	Santa Fe	Day	5/10/2019	9
City of Santa Fe	New Employee Orientation	Santa Fe	Day	5/10/2019	2
Department of Transportation Department of Transportation	AM PM	Santa Fe Santa Fe	Day Day	5/10/2019 5/10/2019	4
City of Las Cruces	Transit	Las Cruces	Miller	5/10/2019	2
City of Albuquerque	Purchasing	Albuquerque	Puckett	5/10/2019	3
PERA	Retirement Seminar	Albuquerque	Puckett	5/10/2019	6
Taxation and Revenue Department	New Employee Orientation	Albuquerque	Puckett	5/10/2019	16
Department of Health	New Employee Orientation	Santa Fe	Day	5/17/2019	13
NM Behavioral Health Institute	New Employee Orientation	Las Vegas	Day	5/17/2019	6
NM Behavioral Health Institute Sunland Park	Staff Development	Las Vegas	Day Miller	5/17/2019 5/17/2019	4 15
Dona Ana County	Open Enrollment Open Enrollment	Sunland Park Las Cruces	Miller	5/17/2019	200
Dona Ana County Dona Ana County	Administration	Las Cruces	Miller	5/17/2019	200
Department of Transportation	r tarrimine tradient	Las Cruces	Miller	5/17/2019	3
Middle Rio Grande Conservancy District	Open Enrollment	Socorro	Miller	5/17/2019	17
Albuquerque Bernalillo County Water Utility Authority	Open Enrollment - Reclamation	Albuquerque	Puckett	5/17/2019	40
Department of Health	New Employee Orientation	Albuquerque	Puckett	5/17/2019	16
City of Albuquerque	Open Enrollment - Transit	Albuquerque	Puckett	5/17/2019	12
City of Albuquerque	Open Enrollment - Pino	Albuquerque	Puckett	5/17/2019	35
Bernalillo County	Open Enrollment - Plaza	Albuquerque	Puckett	5/17/2019	85
Bernalillo County Middle Rio Grande Conservancy District	New Employee Orientation Open Enrollment	Albuquerque Cochiti	Puckett Puckett	5/17/2019 5/17/2019	18 11
Albuquerque Bernalillo County Water Utility Authority	Open Enrollment - Reclamation	Albuquerque	Puckett	5/17/2019	22
City of Albuquerque	Open Enrollment - Aviation	Albuquerque	Puckett	5/17/2019	25
Santa Fe County	New Employee Orientation	Santa Fe	Day	5/24/2019	12
City of Santa Fe	New Employee Orientation	Santa Fe	Day	5/24/2019	3
Village of Pecos	Administration	Pecos	Day	5/24/2019	2
Department of Transportation	Patrol Yard	Rowe	Day	5/24/2019	4
Department of Transportation	Patrol Yard	Las Vegas	Day	5/24/2019	8
Department of Health	Regional Office	Las Cruces	Miller	5/24/2019	15 40
Chaves County Chaves County	Roads Court Security	Roswell Roswell	Miller Miller	5/24/2019 5/24/2019	3
Chaves County Chaves County	Court Security Court Services	Roswell	Miller	5/24/2019	2
Human Services Department	Income Support Division	Roswell	Miller	5/24/2019	7
Chaves County	Detention	Roswell	Miller	5/24/2019	4
Department of Health	Public Health - Chism	Roswell	Miller	5/24/2019	5
Department of Health	Public Health - Challenger	Roswell	Miller	5/24/2019	5
Middle Rio Grande Conservancy District	Open Enrollment	Belen	Puckett	5/24/2019	22
Bernalillo County	Open Enrollment - Metropolitan Detention Center	Albuquerque	Puckett	5/24/2019	30
Bernalillo County Bernalillo County	Open Enrollment - Youth Services Open Enrollment - Metropolitan Detention Center	Albuquerque	Puckett Puckett	5/24/2019 5/24/2019	10 45
City of Albuquerque	Open Enrollment - Solid Waste	Albuquerque Albuquerque	Puckett	5/24/2019	35
Bernalillo County	Open Enrollment - Union Station	Albuquerque	Puckett	5/24/2019	20
City of Albuquerque	Open Enrollment - Convention Center	Albuquerque	Puckett	5/24/2019	100
City of Albuquerque	Open Enrollment - Solid Waste	Cochiti	Puckett	5/24/2019	25
Middle Rio Grande Conservancy District	Open Enrollment	Albuquerque	Puckett	5/24/2019	22
Middle Rio Grande Conservancy District	Open Enrollment	Albuquerque	Puckett	5/24/2019	25
Bernalillo County	Open Enrollment - Public Works	Albuquerque	Puckett	5/24/2019	30
City of Albuquerque	Open Enrollment - Transit - Daytona	Albuquerque	Puckett	5/24/2019	35
Santa Fe County Santa Fe County	Fire Station 5 Fire Station 7	Santa Fe Santa Fe	Day Day	5/31/2019 5/31/2019	<u>2</u> 5
Santa Fe County Santa Fe County	Fire Station 3	Santa Fe	Day	5/31/2019	7
North Central NM Economic Development Department		Santa Fe	Day	5/31/2019	2
Santa Fe County	Fire Station 8	Santa Fe	Day	5/31/2019	3
City of Las Cruces	Fleet	Las Cruces	Miller	5/31/2019	2
City of Las Cruces	Transit	Las Cruces	Miller	5/31/2019	3
City of Las Cruces	Streets	Las Cruces	Miller	5/31/2019	2
City of Las Cruces	Transit	Las Cruces	Miller	5/31/2019	8
City of Albuquerque	Meerscheidt Park Pino Yards	Las Cruces	Miller	5/31/2019 5/31/2019	5
City of Albuquerque		Albuquerque	Puckett		20
DALICOVAL COUNTY		Bernalillo	Puckett	5/31/2019	
Sandoval County Bernalillo County	Open Enrollment	Bernalillo Albuquerque	Puckett Puckett	5/31/2019 5/31/2019	85 10
Bernalillo County	Open Enrollment Open Enrollment - Union Station	Albuquerque	Puckett	5/31/2019	10
	Open Enrollment				

Department of Immoracions	0 . 5 0 .	N 5 1 01 1 1	1 0		0/2/00/0	
Department of Correctors	Santa Fe County	New Employee Orientation	Santa Fe	Day	6/7/2019	11
State Petsonnel Official Sefety State Price of Law Petroperson Programment of Public Sefety State Petroperson Contention Law Vagas Day 6772019 0	· · · · · · · · · · · · · · · · · · ·					
Department of Public Safety						
NN Behavioral Health institute						
NNB Betword Health Institute Staff Las Vegate Day 6772019 4						
Taxistics and Revenue Department New Employee Orientation Sands Fe Doy 6772019 15						
City Pitable Administrative Office of the Courts Magistrate Court Hobbs Miller Administrative Office of the Courts Magistrate Court Hobbs Miller City Mendis and Natural Resources Department Ox Conservation City Mendis and Statural Resources Department City Mendis and Statural Resources Department Department of Tambources City Mendis and Statural Resources Department of Tambources Department of New Employee Orientation Santa Fo Department of Ne				_		
Administrative Office of the Courts	· · · · · · · · · · · · · · · · · · ·	1 ,				
Energy Minerela and Natural Resources Department Oil Conservation Hobbs Miller 677:2019 4 Children Youth and Families Department Protective Services Hobbs Miller 677:2019 5 Children Youth and Families Department Protective Services Hobbs Miller 677:2019 3 Children Youth and Families Department of Public Safety State Protes Hobbs Miller 677:2019 3 Children Youth and Families Department of Public Safety State Protes Hobbs Miller 677:2019 3 Children Youth and Families Defender Sh Judicial Datract Public Defender Hobbs Miller 677:2019 4 Edy County Administration Children Hobbs Miller 677:2019 4 Edy County Administration Cartestad Miller 677:2019 7 Edward Miller 677:201		,				
City of Euroice						
Department of Public Sarlety		City Hall	Eunice	Miller		4
Department of Transportation	Children Youth and Families Department	Protective Services	Hobbs	Miller	6/7/2019	5
Administrative office of the Public Defender Department of Healath Public Network Eddy County Administration Carlsbad Miller 6772019 4 Administrative Office of the Defender Bernalilic County Miller Bernalilic County Miller Mil	Department of Public Safety	State Police	Hobbs	Miller	6/7/2019	3
Department of Health	Department of Transportation	Patrol Yard	Hobbs	Miller	6/7/2019	
Edy County	Administrative office of the Public Defender	5th Judicial District Public Defender	Hobbs	Miller	6/7/2019	6
Administrative Office of the District Altomory Bernalillo County Metropolitan Detention Center Albuquerque Bernalillo County You's Services Bernalillo County You's Services Bernalillo County Training Bernalillo County Metropolitan Detention Center Albuquerque Puckett 677/2019 12 Bernalillo County Metropolitan Detention Center Albuquerque Puckett 677/2019 13 Bernalillo County Metropolitan Detention Center Albuquerque Puckett 677/2019 13 Bernalillo County Metropolitan Detention Center Albuquerque Puckett 677/2019 15 City of Santa Fe Day Bernalillo County Metropolitan Detention Center New Employee Cirientation Santa Fe Day Bernalillo County Rever Employee Cirientation Santa Fe Day Bernalillo County Rever Employee Cirientation Probation and Parole Las Cruces New Employee Cirientation Las Cruces Millier 671/2019 9 City of Las Cruces Probation and Parole Las Cruces Millier 671/2019 9 City of Las Cruces Popen Employee Cirientation Popen Employee Cirientation Santa Rosa Albuquerque Puckett 671/2019 9 City of Las Cruces Police Academy Las Cruces Millier 671/2019 9 City of Las Cruces Police Academy Las Cruces Millier 671/2019 9 City of Las Cruces Police Academy Las Cruces Millier 671/2019 9 City of Las Cruces Police Academy Administration Santa Rosa Puckett 671/2019 13 Bernalillo County Administration Santa Rosa Puckett 671/2019 13 Bernalillo County Budgeting Albuquerque Puckett 671/2019 13 Bernalillo County Retterment Seminar Albuquerque Puckett 671/2019 13 City of Journal County Retterment Seminar Albuquerque Puckett 671/2019 13 City of Journal County Retterment Seminar Albuquerque Puckett 671/2019 13 City of Journaling Puckett 671/2019 14 City o	Department of Health	Public Health	Hobbs	Miller	6/7/2019	4
Bernalillo County	Eddy County	Administration	Carlsbad	Miller	6/7/2019	3
Bernalillo County	Administrative Office of the District Attorney	5th Judicial District Attorney	Carlsbad	Miller	6/7/2019	75
Bernalillo County	Bernalillo County	Metropolitan Detention Center	Albuquerque	Puckett	6/7/2019	25
Bernalillo County	Bernalillo County	Youth Services	Bernalillo	Puckett	6/7/2019	12
Bernallio County	Bernalillo County	Training	Albuquerque	Puckett	6/7/2019	3
City of Santa Fe		Metropolitan Detention Center	Albuquerque	Puckett	6/7/2019	30
State of MM Employees Benefits Fair Santa Fe Day 6/14/2019 50				Puckett		5
Department of Health	City of Santa Fe	New Employee Orientation	Santa Fe	Day	6/14/2019	8
City of Las Cruces New Employee Orientation Las Cruces Miller 67/4/2019 9 2 3 3 3 3 3 3 3 3 3	State of NM Employees	Benefits Fair	Santa Fe	Day	6/14/2019	50
City of Las Cruces New Employee Orientation Las Cruces Miller 67/4/2019 9 2 3 3 3 3 3 3 3 3 3	Department of Health	New Employee Orientation	Santa Fe	Day		13
City of Las Cruces	City of Las Cruces	New Employee Orientation	Las Cruces	Miller	6/14/2019	7
Guadalupe County	Department of Corrections	Probation and Parole	Las Cruces	Miller	6/14/2019	9
Guadalupe County	City of Las Cruces	Police Academy	Las Cruces	Miller	6/14/2019	22
Department of Health	Guadalupe County	Open Enrollment	Santa Rosa	Puckett	6/14/2019	4
Bernalillo County	Guadalupe County	Administration	Santa Rosa	Puckett	6/14/2019	5
City of Albuquerque	Department of Health	New Employee Orientation	Albuquerque	Puckett	6/14/2019	5
Bernalillo County	Bernalillo County	Budgeting	Albuquerque	Puckett	6/14/2019	3
PERA	City of Albuquerque	Retirement Seminar	Albuquerque	Puckett	6/14/2019	25
Department of Corrections	Bernalillo County	Clerk	Albuquerque	Puckett	6/14/2019	3
Santa Fe County	PERA	Retirement Seminar	Albuquerque	Puckett	6/14/2019	5
City of Bloomfield	Department of Corrections		Albuquerque	Puckett		8
City of Farmington Municipal Operations Center Farmington Day 6/21/2019 4 City of Farmington Municipal Operations Center Farmington Day 6/21/2019 11 City of Farmington West Annex Farmington Day 6/21/2019 3 City of Farmington Fire Station 1 Farmington Day 6/21/2019 4 City of Farmington City Hall Farmington Day 6/21/2019 5 City of Farmington East Annex Farmington Day 6/21/2019 4 City of Farmington East Annex Farmington Day 6/21/2019 4 City of Farmington Fire Station 4 Farmington Day 6/21/2019 3 City of Farmington Fire Station 2 Farmington Day 6/21/2019 3 City of Farmington Fire Station 2 Farmington Day 6/21/2019 3 City of Farmington Fire Station 2 Farmington Day 6/21/2019 3 Environment Department Coarlsbad Miller 6/21/2019 2 Department of Health Public Health Carlsbad Miller 6/21/2019 2 Human Services Department Income Support Division Carlsbad Miller 6/21/2019 5 Department of Transportation Partol Vard Carlsbad Miller 6/21/2019 5 Department of Transportation Partol Vard Carlsbad Miller 6/21/2019 5 Department of Transportation Carlsbad Miller 6/21/2019 5 Department of Public Safety State Police Carlsbad Miller 6/21/2019 2 Administrative Office of the District Attorney State Police Carlsbad Miller 6/21/2019 2 Administrative Office of the District Attorney State Police Carlsbad Miller 6/21/2019 3 Law Office of the Public Defender Sth Judicial District Autorney Carlsbad Miller 6/21/2019 3 Law Office of the Public Defender Sth Judicial District Public Defender Carlsbad Miller 6/21/2019 3 Bernalillo County Fire Academy Abuquerque Puckett 6/21/2019 4 Energy Minerals and Natural Resources Department Living Desent State Park Carlsbad Miller 6/21/2019 3 Bernalillo County Fire Academy Abuquerque Puckett 6/21/2019 4 Bernalillo County New Employee Orientation Abuquerque Puckett 6/21/2019 3 City of Farmington Police Farmington Day 6/28/2019 3 City of Farmington Police Farmington Day 6/28/2019 3 City of Farmington Day 6/28/2019 3 Sierra County Sharia Fe Matter Apute Carle Ration Day 6/28/2019 3 Sierra County Sharia Fe Miller 6	Santa Fe County	New Employee Orientation		Day	6/21/2019	
City of Farmington Municipal Operations Center Farmington Day 6/21/2019 11 City of Farmington West Annex Farmington Day 6/21/2019 3 City of Farmington Fire Station 1 Farmington Day 6/21/2019 4 City of Farmington City Hall Farmington Day 6/21/2019 4 City of Farmington East Annex Farmington Day 6/21/2019 4 City of Farmington East Annex Farmington Day 6/21/2019 4 City of Farmington Fire Station 4 Farmington Day 6/21/2019 4 City of Farmington Fire Station 4 Farmington Day 6/21/2019 3 City of Farmington Fire Station 2 Farmington Day 6/21/2019 3 Environment Department Carlsbad Miller 6/21/2019 2 Department of Health Public Health Carlsbad Miller 6/21/2019 2 Department of Health Public Health Carlsbad Miller 6/21/2019 5 Department of Transportation Patrol Yard Carlsbad Miller 6/21/2019 5 Department of Public Safety State Police Carlsbad Miller 6/21/2019 7 Taxation and Revenue Department Motor Vehicle Division Carlsbad Miller 6/21/2019 4 Department of Public Safety State Police Carlsbad Miller 6/21/2019 7 Town of Loving State Police Carlsbad Miller 6/21/2019 2 Administrative Office of the District Attorney State Police Carlsbad Miller 6/21/2019 2 Administrative Office of the Courts State Police Carlsbad Miller 6/21/2019 3 Law Office of the Public Defender Sti Judicial District Attorney Carlsbad Miller 6/21/2019 3 Law Office of the Courts Sti Judicial District Court Carlsbad Miller 6/21/2019 6 Energy Minerals and Natural Resources Department Living Desert State Park Carlsbad Miller 6/21/2019 3 Bernalillo County Fire Academy Albuquerque Puckett 6/21/2019 3 Bernalillo County Fire Academy Albuquerque Puckett 6/21/2019 3 City of Santa Fe Wastewater Treatment Plant Santa Fe Day 6/28/2019 3 City of Farmington Police Parmington Day 6/28/2019 3 City of Farmington Police Parmington Day 6/28/2019 3 Fire Academy Albuquerque Puckett 6/21/2019 3 City of Farmington Police Parmington Day 6/28/2019 3 City of Farmington Day 6/28/2019 4 Department of Corrections Staff Springer Day 6/28/2019 5 Sierra County Dispatch Authority Forms Miller	City of Bloomfield	Open Enrollment	Bloomfield			
City of Farmington	City of Farmington	Parks and Recreation	Farmington			
City of Farmington		Municipal Operations Center	Farmington	Day	6/21/2019	
City of Farmington City Hall Farmington Day 6/21/2019 5 City of Farmington East Annex Farmington Day 6/21/2019 4 City of Farmington Fire Station 4 Farmington Day 6/21/2019 3 City of Farmington Fire Station 2 Farmington Day 6/21/2019 3 Environment Department Carlsbad Miller 6/21/2019 2 Department of Health Public Health Carlsbad Miller 6/21/2019 2 Human Services Department Income Support Division Carlsbad Miller 6/21/2019 5 Department of Transportation Patrol Yard Carlsbad Miller 6/21/2019 5 Taxation and Revenue Department Motor Vehicle Division Carlsbad Miller 6/21/2019 4 Department of Public Safety State Police Carlsbad Miller 6/21/2019 4 Administrative Office of the District Attorney Statucklard Attorney Carlsbad Miller 6/21/2019 3 </td <td></td> <td>West Annex</td> <td></td> <td></td> <td></td> <td></td>		West Annex				
City of Farmington East Annex Farmington Day 6/21/2019 4 City of Farmington Fire Station 4 Farmington Day 6/21/2019 3 City of Farmington Fire Station 2 Farmington Day 6/21/2019 3 Environment Department Carlsbad Miller 6/21/2019 2 Department of Health Public Health Carlsbad Miller 6/21/2019 2 Human Services Department Income Support Division Carlsbad Miller 6/21/2019 5 Department of Transportation Patrol Yard Carlsbad Miller 6/21/2019 7 Taxation and Revenue Department Motor Vehicle Division Carlsbad Miller 6/21/2019 7 Department of Public Safety State Police Carlsbad Miller 6/21/2019 7 Administrative Office of the District Altorney 5th Judicial District Altorney Carlsbad Miller 6/21/2019 3 Law Office of the Public Defender 5th Judicial District Public Defender Carlsbad			Farmington	,		
City of Farmington Fire Station 4 Farmington Day 6/21/2019 3 City of Farmington Fire Station 2 Farmington Day 6/21/2019 3 Environment Department Carlsbad Miller 6/21/2019 2 Department of Health Public Health Carlsbad Miller 6/21/2019 2 Human Services Department Income Support Division Carlsbad Miller 6/21/2019 7 Department of Transportation Patrol Yard Carlsbad Miller 6/21/2019 7 Taxation and Revenue Department Motor Vehicle Division Carlsbad Miller 6/21/2019 7 Taxation and Revenue Department Motor Vehicle Division Carlsbad Miller 6/21/2019 4 Department of Public Safety State Police Carlsbad Miller 6/21/2019 7 Taxation and Revenue Department State Police Carlsbad Miller 6/21/2019 7 Town of Loving State Police Carlsbad Miller 6/21/2019 7 Town of Loving City Hall Loving Miller 6/21/2019 7 Town of Loving City Hall Loving Miller 6/21/2019 7 Town of Loving State Police Carlsbad Miller 6/21/2019 7 Town of Loving City Hall Loving Miller 6/21/2019 5 Administrative Office of the Courts Sth Judicial District Nublic Defender Carlsbad Miller 6/21/2019 6 Energy Minerals and Natural Resources Department Living Desert State Park Carlsbad Miller 6/21/2019 6 Energy Minerals and Natural Resources Department Living Desert State Park Carlsbad Miller 6/21/2019 18 Bernalillo County Fire Academy Albuquerque Puckett 6/21/2019 3 Bernalillo County New Employee Orientation Albuquerque Puckett 6/21/2019 18 Bernalillo County New Employee Orientation Albuquerque Puckett 6/21/2019 18 City of Santa Fe Wastewater Treatment Plant Santa Fe Day 6/28/2019 3 City of Santa Fe Wastewater Treatment Plant Santa Fe Day 6/28/2019 3 City of Santa Fe Wastewater Treatment Plant Santa Fe Day 6/28/2019 3 City of Santa Fe Wastewater Treatment Plant Santa Fe Day 6/28/2019 3 City of Santa Fe Day 6/28/2019 5 Miner's Colfax Medical Center Acute Care Raton Day 6/28/2019 3 Sierra County Dispatch Authority Miller 6/28/2019 5 Sierra County Dispatch Authority Miller 6/28/2019 5		City Hall	Farmington	Day		
City of Farmington Fire Station 2 Farmington Day 6/21/2019 3				_		
Environment Department Department of Health Public Health Public Health Carlsbad Miller 6/21/2019 2 Department of Health Public Health Carlsbad Miller 6/21/2019 5 Department of Transportation Patrol Yard Carlsbad Miller 6/21/2019 7 Taxation and Revenue Department Department of Public Safety State Police Administrative Office of the District Attorney Sthyludicial District Attorney Carlsbad Miller 6/21/2019 4 Department of Public Safety State Police Carlsbad Miller 6/21/2019 4 Department of Public Safety State Police Carlsbad Miller 6/21/2019 7 Town of Loving City Hall Loving Miller 6/21/2019 5 Administrative Office of the District Attorney Sthyludicial District Public Defender Carlsbad Miller 6/21/2019 5 Administrative Office of the Courts Sthyludicial District Outr Carlsbad Miller 6/21/2019 5 Administrative Office of the Courts Sthyludicial District Court Carlsbad Miller 6/21/2019 6 Energy Minerals and Natural Resources Department Taxation and Revenue Department Living Desert State Park Carlsbad Miller 6/21/2019 4 Taxation and Revenue Department Fire Academy Albuquerque Puckett 6/21/2019 3 Bernalillo County Fire Academy Albuquerque Puckett 6/21/2019 3 Bernalillo County New Employee Orientation Albuquerque Puckett 6/21/2019 3 City of Santa Fe Wastewater Treatment Plant Santa Fe Day 6/28/2019 3 City of Farmington Police Farmington Day 6/28/2019 3 Taxation and Revenue Department Mort Vehicle Division Farmington Day 6/28/2019 3 Taxation and Revenue Department Mort Vehicle Division Farmington Day 6/28/2019 4 Department of Corrections Staff Springer Day 6/28/2019 5 Firsh or Consequences Miller 6/28/2019 5 Firsh or Consequences Miller 6/28/2019 5 Formacounty Miller 6/28/2019 5			Farmington			
Department of Health Human Services Department Human Services Department Department of Transportation Department of Transportation Patrol Yard Carlsbad Miller 6/21/2019 5 Patrol Yard Carlsbad Miller 6/21/2019 7 Taxation and Revenue Department Motor Vehicle Division Department of Department Department of Public Safety State Police Administrative Office of the District Attorney City Hall Loving Department of Loving City Hall Loving Department of Public Defender Administrative Office of the Public Defender Energy Minerals and Natural Resources Department District Attorney Disparthent Department Department Department Department District Attorney Department District Attorney Department Department Department Department District Public Defender District Public Defender Department Departme		Fire Station 2				
Human Services Department Income Support Division Carlsbad Miller 6/21/2019 5 Department of Transportation Patrol Yard Carlsbad Miller 6/21/2019 7 Taxation and Revenue Department Motor Vehicle Division Carlsbad Miller 6/21/2019 4 Department of Public Safety State Police Carlsbad Miller 6/21/2019 2 Administrative Office of the District Attorney 5th Judicial District Attorney Carlsbad Miller 6/21/2019 7 Town of Loving City Hall Loving Miller 6/21/2019 3 Law Office of the Public Defender 5th Judicial District Public Defender Carlsbad Miller 6/21/2019 5 Administrative Office of the Courts 5th Judicial District Public Defender Carlsbad Miller 6/21/2019 5 Administrative Office of the Courts 5th Judicial District Court Carlsbad Miller 6/21/2019 6 Energy Minerals and Natural Resources Department Living Desert State Park Carlsbad Miller 6/21/2019 4 Taxation and Revenue Department Living Desert State Park Carlsbad Miller 6/21/2019 3 Bernalillo County Fire Academy Albuquerque Puckett 6/21/2019 18 Bernalillo County New Employee Orientation Albuquerque Puckett 6/21/2019 25 Bernalillo County New Employee Orientation Albuquerque Puckett 6/21/2019 3 City of Santa Fe Wastewater Treatment Plant Santa Fe Day 6/28/2019 3 City of Farmington Police Farmington Day 6/28/2019 3 City of Farmington Police Farmington Day 6/28/2019 4 Department of Corrections Staff Springer Day 6/28/2019 4 Miner's Colfax Medical Center Acute Care Raton Day 6/28/2019 3 Sierra County Dispatch Authority Truth or Consequences Miller 6/28/2019 5 Truth or Consequences Miller 6/28/2019 5 Truth or Consequences Miller 6/28/2019 5						
Department of Transportation Patrol Yard Carlsbad Miller 6/21/2019 7 Taxation and Revenue Department Motor Vehicle Division Carlsbad Miller 6/21/2019 4 Department of Public Safety State Police Carlsbad Miller 6/21/2019 2 Administrative Office of the District Attorney 5th Judicial District Attorney Carlsbad Miller 6/21/2019 7 Town of Loving City Hall Loving Miller 6/21/2019 3 Law Office of the Public Defender 5th Judicial District Public Defender Carlsbad Miller 6/21/2019 5 Administrative Office of the Courts 5th Judicial District Court Carlsbad Miller 6/21/2019 6 Energy Minerals and Natural Resources Department Living Desert State Park Carlsbad Miller 6/21/2019 6 Energy Minerals and Natural Resources Department Living Desert State Park Carlsbad Miller 6/21/2019 4 Taxation and Revenue Department Living Desert State Park Carlsbad Miller 6/21/2019 3 Bernalillo County Fire Academy Albuquerque Puckett 6/21/2019 18 Bernalillo County New Employee Orientation Albuquerque Puckett 6/21/2019 18 Bernalillo County Animal Control Albuquerque Puckett 6/21/2019 25 Gity of Santa Fe Wastewater Treatment Plant Santa Fe Day 6/28/2019 3 City of Farmington Police Farmington Day 6/28/2019 3 City of Farmington Staff Springer Day 6/28/2019 3 Taxation and Revenue Department Motor Vehicle Division Farmington Day 6/28/2019 4 Department of Corrections Staff Springer Day 6/28/2019 7 Miner's Colfax Medical Center Acute Care Raton Day 6/28/2019 3 Sierra County Dispatch Authority Truth or Consequences Miller 6/28/2019 5 Truth or Consequences Miller 6/28/2019 5	Department of Health	Public Health	Carlsbad	Miller	6/21/2019	2
Taxation and Revenue Department Motor Vehicle Division Carlsbad Miller 6/21/2019 4 Department of Public Safety State Police Carlsbad Miller 6/21/2019 2 Administrative Office of the District Attorney 5th Judicial District Attorney Carlsbad Miller 6/21/2019 7 Town of Loving City Hall Loving Miller 6/21/2019 3 Law Office of the Public Defender 5th Judicial District Public Defender Carlsbad Miller 6/21/2019 5 Administrative Office of the Courts 5th Judicial District Court Carlsbad Miller 6/21/2019 5 Administrative Office of the Courts 5th Judicial District Court Carlsbad Miller 6/21/2019 6 Energy Minerals and Natural Resources Department Living Desert State Park Carlsbad Miller 6/21/2019 4 Taxation and Revenue Department Living Desert State Park Carlsbad Miller 6/21/2019 4 Bernalillo County Fire Academy Albuquerque Puckett 6/21/2019 18 Bernalillo County New Employee Orientation Albuquerque Puckett 6/21/2019 18 Bernalillo County New Employee Orientation Albuquerque Puckett 6/21/2019 25 City of Santa Fe Wastewater Treatment Plant Santa Fe Day 6/28/2019 3 City of Farmington Police Farmington Day 6/28/2019 3 Taxation and Revenue Department Motor Vehicle Division Farmington Day 6/28/2019 4 Department of Corrections Staff Springer Day 6/28/2019 4 Miner's Colfax Medical Center Acute Care Raton Day 6/28/2019 3 Sierra County Dispatch Authority Consequences Miller 6/28/2019 5 Sierra County Sheriff Truth or Consequences Miller 6/28/2019 5						
Department of Public Safety Administrative Office of the District Attorney Town of Loving Law Office of the Public Defender Administrative Office of the Public Defender Sth Judicial District Public Defender Carlsbad Miller 6/21/2019 7 City Hall Loving Miller 6/21/2019 5 Law Office of the Public Defender Sth Judicial District Public Defender Carlsbad Miller 6/21/2019 5 Administrative Office of the Courts Sth Judicial District Court Carlsbad Miller 6/21/2019 6 Carlsbad Miller 6/21/2019 8 Las Cruces Miller 6/21/2019 3 Remaililo County Albuquerque Puckett 6/21/2019 8 City of Santa Fe Wastewater Treatment Plant Santa Fe Day 6/28/2019 8 City of Farmington Police Farmington Police Farmington Day 6/28/2019 7 Miner's Colfax Medical Center Miller Consequences Miller 6/28/2019 7 Truth or Consequences Miller 6/28/2019 5 Truth or Consequences Miller 6/28/2019 5 Truth or Consequences Miller 6/28/2019 5						
Administrative Office of the District Attorney Town of Loving Town of Loving City Hall Loving Miller 6/21/2019 3 City Hall Loving Miller 6/21/2019 3 Law Office of the Public Defender Administrative Office of the Courts Sth Judicial District Public Defender Administrative Office of the Courts Sth Judicial District Public Defender Administrative Office of the Courts Sth Judicial District Public Defender Administrative Office of the Courts Sth Judicial District Out Carlsbad Miller 6/21/2019 6 Energy Minerals and Natural Resources Department Living Desert State Park Carlsbad Miller 6/21/2019 4 Taxation and Revenue Department Living Desert State Park Carlsbad Miller 6/21/2019 4 Taxation and Revenue Department Albuquerque Puckett 6/21/2019 3 Remalillo County New Employee Orientation Albuquerque Puckett 6/21/2019 25 Animal Control Albuquerque Puckett 6/21/2019 8 Animal Control Albuquerque Puckett 6/21/2019 8 City of Santa Fe Wastewater Treatment Plant Santa Fe Day 6/28/2019 3 City of Farmington Police Farmington Day 6/28/2019 3 Taxation and Revenue Department Motor Vehicle Division Farmington Day 6/28/2019 4 Department of Corrections Staff Springer Day 6/28/2019 7 Miner's Colfax Medical Center Acute Care Raton Day 6/28/2019 3 Sierra County Dispatch Authority Miller 6/28/2019 5 Truth or Consequences						
Town of Loving						
Law Office of the Public Defender Administrative Office of the Courts Sth Judicial District Public Defender Administrative Office of the Courts Sth Judicial District Court Carlsbad Miller 6/21/2019 6 Energy Minerals and Natural Resources Department Living Desert State Park Carlsbad Miller 6/21/2019 4 Carlsbad Miller 6/21/2019 18 Albuquerque Puckett 6/21/2019 8 Albuquerque Puckett 6/21/2019 8 City of Santa Fe Day 6/28/2019 8 City of Farmington Police Farmington Police Farmington Police Farmington Day 6/28/2019 8 Taxation and Revenue Department Motor Vehicle Division Farmington Day 6/28/2019 7 Miner's Colfax Medical Center Acute Care Raton Day 6/28/2019 7 Consequences Miller 6/28/2019 5 Consequences Miller 6/28/2019 5 Consequences Miller 6/28/2019 5 Consequences Truth or Consequences Miller 6/28/2019 5	•	·				
Administrative Office of the Courts Energy Minerals and Natural Resources Department Living Desert State Park Carlsbad Miller 6/21/2019 4 Carlsbad Miller 6/21/2019 4 Carlsbad Miller 6/21/2019 4 Las Cruces Miller 6/21/2019 3 Bernalillo County Fire Academy Albuquerque Puckett 6/21/2019 18 Bernalillo County New Employee Orientation Albuquerque Puckett 6/21/2019 25 Animal Control Albuquerque Albuquerque Puckett 6/21/2019 25 Animal Control Albuquerque Albuquerque Albuquerque Puckett 6/21/2019 25 Animal Control Albuquerque Albuquerque Albuquerque Puckett 6/21/2019 25 Animal Control Albuquerque Albuquerque Albuquerque Albuquerque Puckett 6/21/2019 25 Animal Control Albuquerque Albuquerque Albuquerque Puckett 6/21/2019 25 Animal Control Albuquerque Albuquerque Albuquerque Albuquerque Puckett 6/21/2019 25 Animal Control Albuquerque Albuquerque Albuquerque Albuquerque Albuquerque Puckett 6/21/2019 25 Animal Control Albuquerque Albuquerque Albuquerque Albuquerque Albuquerque Puckett 6/21/2019 25 Animal Control Albuquerque Albuquerque Puckett 6/21/2019 3 Animal Control Albuquerque Albuquerque Albuquerque Albuquerque Albuquerque Puckett 6/21/2019 3 Animal Control Albuquerque Albuquer						
Energy Minerals and Natural Resources Department Taxation and Revenue Department Bernalillo County Belloutett 6/21/2019 Bernalillo County Bernalillo County Bernalillo County Bernalillo County Bernalillo County Belloutett 6/21/2019 Bernalillo County Belloutett 6/21/2019 Bernalillo County Bernalillo County Bernalillo County Bernalillo County Belloutett 6/21/2019 Bernalillo County Bernalillo County Bernalillo County Bernalillo Co						
Taxation and Revenue Department Bernalillo County Fire Academy Albuquerque Puckett 6/21/2019 18 Bernalillo County Bernalillo County Bernalillo County Albuquerque Puckett 6/21/2019 25 Bernalillo County Animal Control Bernalillo County Animal Control Albuquerque Puckett 6/21/2019 25 Bernalillo County Animal Control Albuquerque Puckett 6/21/2019 8 City of Santa Fe Day 6/28/2019 3 City of Farmington Police Farmington Day 6/28/2019 8 Taxation and Revenue Department Motor Vehicle Division Farmington Department of Corrections Staff Springer Day 6/28/2019 7 Miner's Colfax Medical Center Acute Care Raton Day 6/28/2019 8 Miner's Colfax Medical Center Long-Term Care Raton Day 6/28/2019 8 Sierra County Sheriff Sheriff Truth or Consequences Miller 6/28/2019 5 Truth or Consequences						
Bernalillo County Fire Academy Albuquerque Puckett 6/21/2019 18 Bernalillo County New Employee Orientation Albuquerque Puckett 6/21/2019 25 Bernalillo County Animal Control Albuquerque Puckett 6/21/2019 8 City of Santa Fe Wastewater Treatment Plant Santa Fe Day 6/28/2019 3 City of Farmington Police Farmington Day 6/28/2019 3 Taxation and Revenue Department Motor Vehicle Division Farmington Day 6/28/2019 4 Department of Corrections Staff Springer Day 6/28/2019 7 Miner's Colfax Medical Center Acute Care Raton Day 6/28/2019 8 Miner's Colfax Medical Center Long-Term Care Raton Day 6/28/2019 3 Sierra County Dispatch Authority Truth or Consequences Miller 6/28/2019 5		Living Desert State Park				
Bernalillo County New Employee Orientation Albuquerque Puckett 6/21/2019 25 Bernalillo County Animal Control Albuquerque Puckett 6/21/2019 8 City of Santa Fe Wastewater Treatment Plant Santa Fe Day 6/28/2019 3 City of Farmington Police Farmington Day 6/28/2019 8 Taxation and Revenue Department Motor Vehicle Division Farmington Day 6/28/2019 4 Department of Corrections Staff Springer Day 6/28/2019 7 Miner's Colfax Medical Center Acute Care Raton Day 6/28/2019 8 Miner's Colfax Medical Center Long-Term Care Raton Day 6/28/2019 3 Sierra County Dispatch Authority Truth or Consequences Miller 6/28/2019 5 Sierra County Sheriff Truth or Consequences Miller 6/28/2019 5	,	E' A 1				
Bernalillo County Animal Control Albuquerque Puckett 6/21/2019 8 City of Santa Fe Wastewater Treatment Plant Santa Fe Day 6/28/2019 3 City of Farmington Police Farmington Day 6/28/2019 8 Taxation and Revenue Department Motor Vehicle Division Farmington Day 6/28/2019 4 Department of Corrections Staff Springer Day 6/28/2019 7 Miner's Colfax Medical Center Acute Care Raton Day 6/28/2019 8 Milner's Colfax Medical Center Long-Term Care Raton Day 6/28/2019 3 Sierra County Dispatch Authority Truth or Consequences Miller 6/28/2019 5 Sierra County Sheriff Truth or Consequences Miller 6/28/2019 5						
City of Santa Fe Wastewater Treatment Plant Santa Fe Day 6/28/2019 3 City of Farmington Police Farmington Day 6/28/2019 8 Taxation and Revenue Department Motor Vehicle Division Farmington Day 6/28/2019 4 Department of Corrections Staff Springer Day 6/28/2019 7 Miner's Colfax Medical Center Acute Care Raton Day 6/28/2019 8 Miner's Colfax Medical Center Long-Term Care Raton Day 6/28/2019 3 Sierra County Dispatch Authority Truth or Consequences Miller 6/28/2019 5 Sierra County Sheriff Truth or Consequences Miller 6/28/2019 5						
City of Farmington Police Farmington Day 6/28/2019 8 Taxation and Revenue Department Motor Vehicle Division Farmington Day 6/28/2019 4 Department of Corrections Staff Springer Day 6/28/2019 7 Miner's Colfax Medical Center Acute Care Raton Day 6/28/2019 8 Miner's Colfax Medical Center Long-Term Care Raton Day 6/28/2019 3 Sierra County Dispatch Authority Truth or Consequences Miller 6/28/2019 5 Sierra County Sheriff Truth or Consequences Miller 6/28/2019 5	,					
Taxation and Revenue Department Motor Vehicle Division Farmington Day 6/28/2019 4 Department of Corrections Staff Springer Day 6/28/2019 7 Miner's Colfax Medical Center Acute Care Raton Day 6/28/2019 8 Miner's Colfax Medical Center Long-Term Care Raton Day 6/28/2019 3 Sierra County Dispatch Authority Truth or Consequences Miller 6/28/2019 5 Sierra County Sheriff Truth or Consequences Miller 6/28/2019 5				_		
Department of Corrections						
Miner's Colfax Medical Center Acute Care Raton Day 6/28/2019 8 Miner's Colfax Medical Center Long-Term Care Raton Day 6/28/2019 3 Sierra County Dispatch Authority Truth or Consequences Miller 6/28/2019 5 Sierra County Sheriff Truth or Consequences Miller 6/28/2019 5						
Miner's Colfax Medical Center Long-Term Care Raton Day 6/28/2019 3 Sierra County Dispatch Authority Truth or Consequences Miller 6/28/2019 5 Sierra County Sheriff Truth or Consequences Miller 6/28/2019 5 Truth or Consequences Truth or Cons						
Sierra County Dispatch Authority Truth or Consequences Sierra County Sheriff Sierra County Sheriff Truth or Consequences				_		
Sierra County Dispatch Authority Consequences Miller 6/28/2019 5 Sierra County Sheriff Truth or Consequences Miller 6/28/2019 5	iviiriei 5 Cuitax iviedicai Centei	Long-Term Care		⊔ay	0/20/2019	3
Sierra County Sheriff Truth or Consequences Miller 6/28/2019 5	Sierra County	Dispatch Authority		Miller	6/28/2019	5
Sierra County Sheriff Consequences Miller 6/28/2019 5	·	-				
Truth or	Sierra County	Sheriff		Miller	6/28/2019	5
0 0 1 1 1 1 1 1 1 1 1 1 1 1 1 1 1 1 1 1						
Sierra County Administration Miller 6/28/2019 7	Sierra County	Administration		Miller	6/28/2019	7

Sierra County	Treasurer	Truth or Consequences	Miller	6/28/2019	5
Sierra County	Assessor	Truth or Consequences	Miller	6/28/2019	4
Sierra County	Clerk	Clerk Truth or Consequences Miller		6/28/2019	5
Sierra County	DWI Treatment	Truth or Consequences	Miller	6/28/2019	2
Sierra County	Facilities	Truth or Consequences	Miller	6/28/2019	2
Sierra County	Detention	Truth or Consequences	Miller	6/28/2019	5
Sierra County	Roads	Truth or Consequences	Miller	6/28/2019	8
Bernalillo County	Sheriff's Academy	Albuquerque	Puckett	6/28/2019	24
Bernalillo County	Fire Headquarters	Albuquerque	Puckett	6/28/2019	3
City of Albuquerque	Procurement	Albuquerque	Puckett	6/28/2019	2

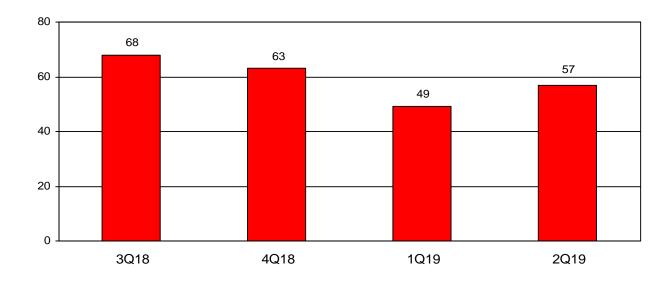
Payout Activity

Payout Activity Summary

- Termination Requests Received by the local Santa Fe office due to Retirement or other Separation from Service.

3Q18	# of Payouts	4Q18	# of Payouts	1Q19	# of Payouts	2Q19	# of Payouts
July	262	October	298	January	302	April	302
August	378	November	374	February	303	May	365
September	233	December	246	March	308	June	241
Total	873	Total	918	Total	913	Total	908

Unforeseeable Withdrawal Activity

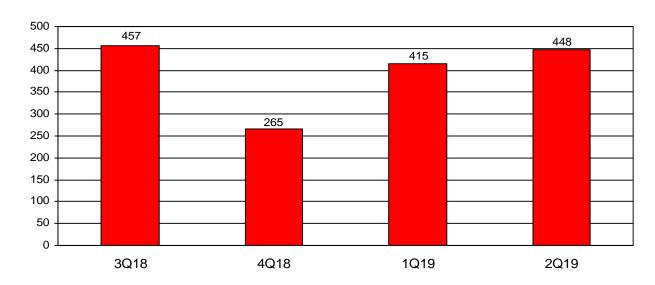


	3Q18	4Q18	1Q19	2Q19
New Requests	68	63	49	57

The unforeseeable withdrawal amount approved for 2Q19 is \$127,579.91

Payout Activity

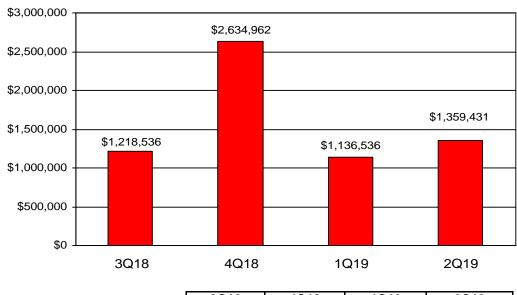
Lump Sum/Non-Systematic Withdrawal Activity



	3Q18	4Q18	1Q19	2Q19
New Requests	457	265	415	448

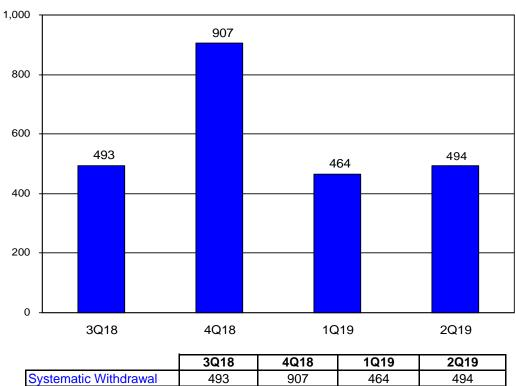
The lump sum/non-systematic withdrawal amount approved for 2Q19 is \$3,848,026.62.

Systematic Withdrawal Distribution - Total Dollar Amounts



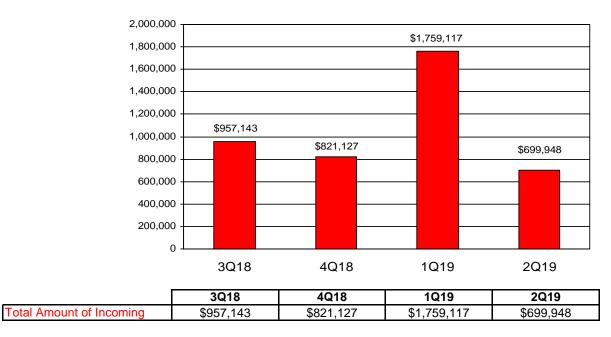
	3Q18	4Q18	1Q19	2Q19
Total Amount Distributed to Participants	\$1,218,536	\$2,634,962	\$1,136,536	\$1,359,431

Systematic Withdrawal Distribution - Total Participants

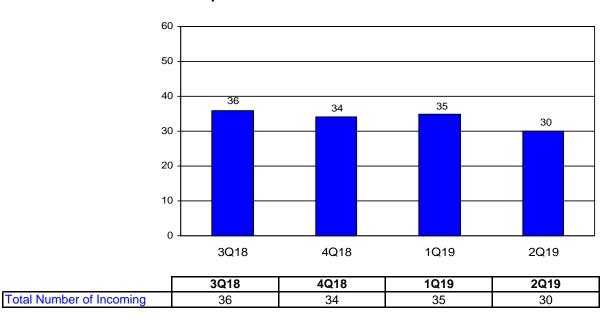


	3Q18	4Q18	1Q19	2Q19
Systematic Withdrawal	493	907	464	494

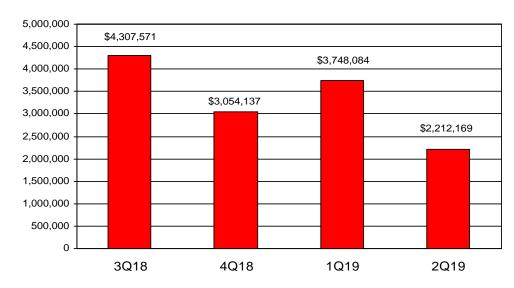
Rollovers In - Total Dollar Amounts



Rollovers In - Total Participants

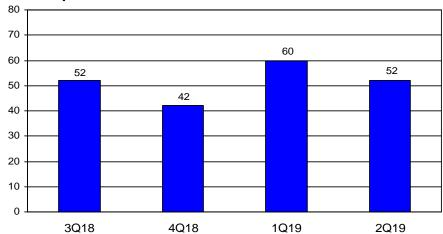


Rollovers Out - Total Dollar Amounts



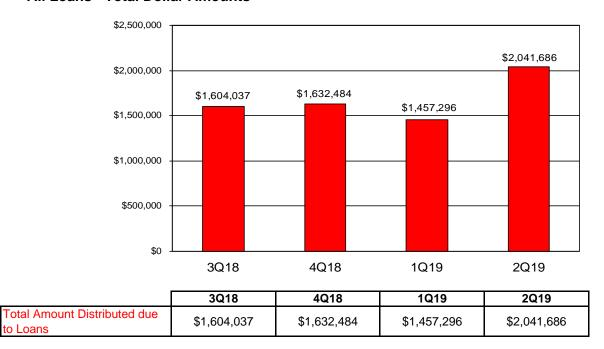
	3Q18	4Q18	1Q19	2Q19
Total Amount Distributed to Outgoing Rollovers	\$4,307,571	\$3,054,137	\$3,748,084	\$2,212,169

Rollovers Out - Total Participants



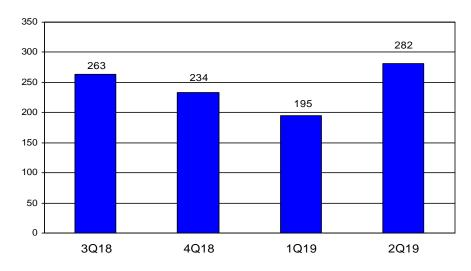
	3Q18	4Q18	1Q19	2Q19
Total Number of Participants with Outgoing Rollovers	52	42	60	52

All Loans - Total Dollar Amounts



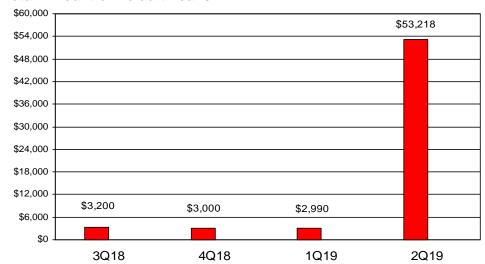
All Loans - Total Participants

Total Participants With Outstanding Loans = 2,371



	3Q18	4Q18	1Q19	2Q19
Total Number of Participants	263	234	195	282
who Received Loans	200	204	133	202

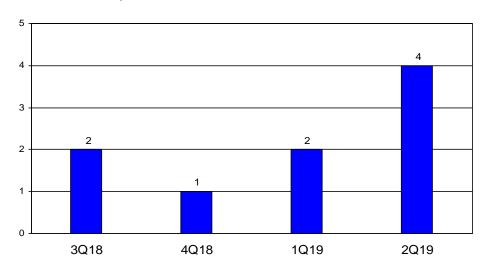
All Loans - Total Amount of Default Loans



	3Q18	4Q18	1Q19	2Q19
Total Amount of Default Loans	\$3,200	\$3,000	\$2,989	\$53,218

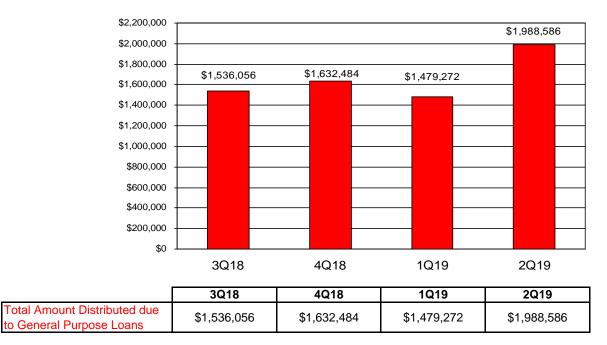
All Loans - Total Number of Default Loans

Total Participants With Defaulted Loans = 1,139

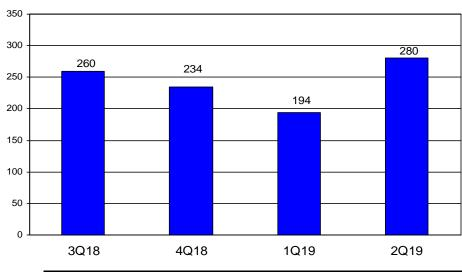


	3Q18	4Q18	1Q19	2Q19
Total Number of Default Loans	2	1	2	4

General Purpose Loans - Total Dollar Amounts

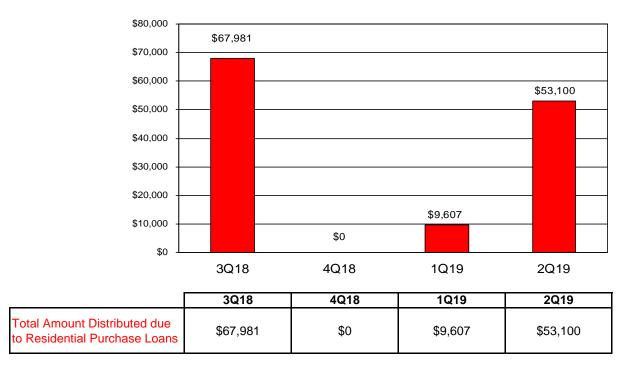


General Purpose Loans - Total Participants

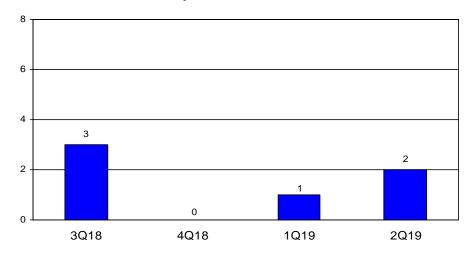


	3Q18	4Q18	1Q19	2Q19
Total Number of Participants				
who received General Purpose	260	234	194	280
Loans				

Residential Purchase Loans - Total Dollar Amounts

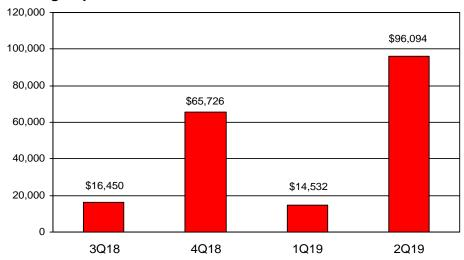


Residential Purchase Loans - Total Participants



	3Q18	4Q18	1Q19	2Q19
Total Number of Participants				
who received Residential	3	0	1	2
Purchase Loans				

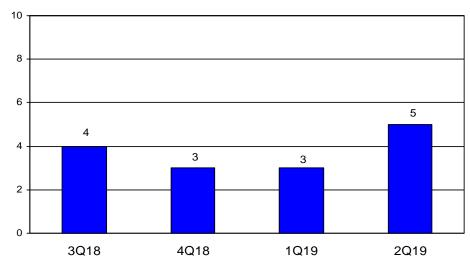
Self Directed Brokerage Options - Total Dollar Amounts



	3Q18	4Q18	1Q19	2Q19
Total Amount Distributed due to Self Directed Brokerage Options	\$16,450	\$65,726	\$14,532	\$96,094

Self Directed Brokerage Options - Total Participants

Total Participants With Schwab Account = 56



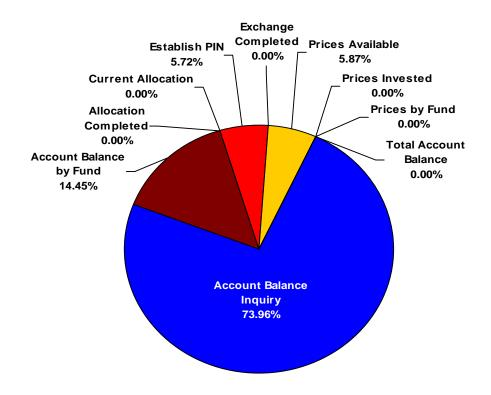
	3Q18	4Q18	1Q19	2Q19
Total Number of Participants who moved funds into the Self Directed Brokerage Option	4	3	3	5

Participant Services

Participant Services Utilization - Participant Statements

-2Q19 statements were mailed on July 18, 2019.

Participant Services Utilization - VRU



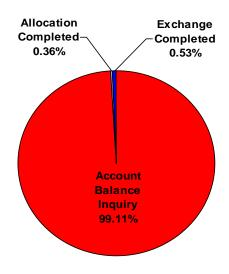
Activity	2Q19 Total	%
Account Balance Inquiry	517	73.96%
Account Balance by Fund	101	14.45%
Allocation Completed	0	0.00%
Current Allocation	0	0.00%
Establish Pin	40	5.72%
Exchange Completed	0	0.00%
Prices Available*	41	5.87%
Prices Invested**	0	0.00%
Prices by Fund	0	0.00%
Total Account Balance	0	0.00%

^{*}Prices Available are the share prices for all investment options offered under the plan.

^{**}Prices Invested are the share prices for those investment options that a participant is invested in.

Participant Services (continued)

Participant Services Utilization - Internet



Activity	2Q19 Total	%
Account Balance Inquiry	51,366	99.11%
Allocation Completed	187	0.36%
Exchange Completed	273	0.53%

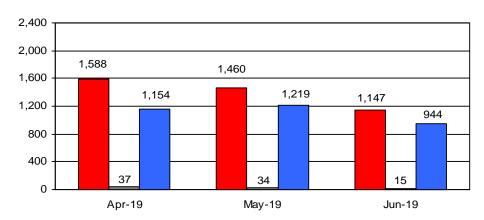
Participant Services Utilization - Online Advice Tool*

Month	3Q18 Totals	Month	4Q18 Totals	Month	1Q19 Totals	Month	2Q19 Totals
July	0	October	0	January	0	April	0
August	0	November	0	February	0	May	0
September	0	December	0	March	0	June	0
Qtrly Total	0						

^{*} Reflects total Guidance and Advice log-ins per quarter, not new accounts.

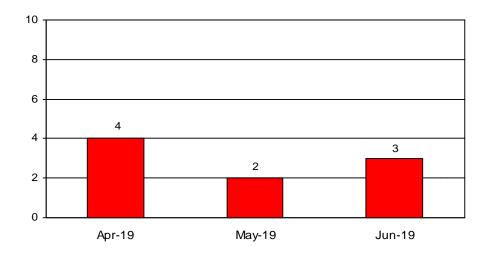
Participant Services (continued)

Participant Services Utilization - Customer Service



	April 2019	May 2019	June 2019
Calls Received	1,588	1,460	1,147
Calls Abandoned	37	34	15
Calls Answered in 20 Seconds	1,154	1,219	944
% in 20 Seconds	72.67%	83.49%	82.30%
Average Speed of Answer in Seconds	00:29	00:17	00:23

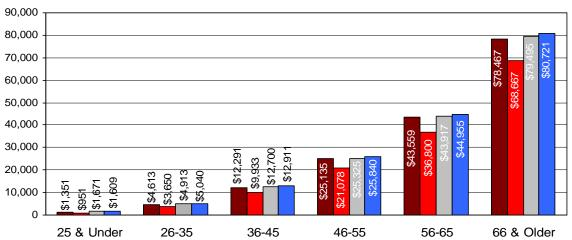
Participant Services Utilization - Spanish Customer Service



	April 2019	May 2019	June 2019
Calls Received	4	2	3

Participation Statistics

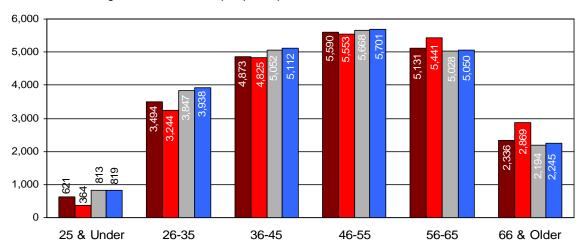
Average Participant Account Balance by Age Group



Age Group	3Q18	4Q18	1Q19	2Q19
25 & Under	\$1,351	\$951	\$1,671	\$1,609
26-35	\$4,613	\$3,650	\$4,913	\$5,040
36-45	\$12,291	\$9,933	\$12,700	\$12,911
46-55	\$25,135	\$21,078	\$25,325	\$25,840
56-65	\$43,559	\$36,800	\$43,917	\$44,955
66 & Older	\$78,467	\$68,667	\$79,495	\$80,721

Participants with a Balance by Age Group

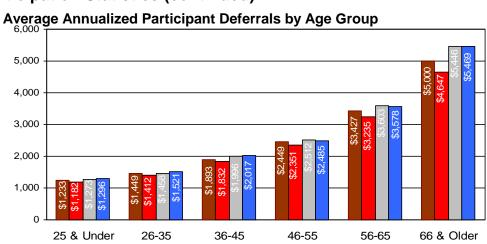
The average account balance per participant is \$28,109.



Age Group	3Q18	4Q18	1Q19	2Q19
25 & Under	621	364	813	819
26-35	3,494	3,244	3,847	3,938
36-45	4,873	4,825	5,052	5,112
46-55	5,590	5,553	5,668	5,701
56-65	5,131	5,441	5,028	5,050
66 & Older	2,336	2,869	2,194	2,245

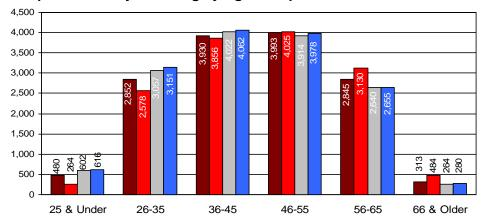
Participation Statistics (continued)





Age Group	3Q18	4Q18	1Q19	2Q19
25 & Under	\$1,233	\$1,182	\$1,273	\$1,296
26-35	\$1,449	\$1,412	\$1,458	\$1,521
36-45	\$1,893	\$1,832	\$1,996	\$2,017
46-55	\$2,449	\$2,351	\$2,512	\$2,485
56-65	\$3,427	\$3,235	\$3,603	\$3,578
66 & Older	\$5,000	\$4,647	\$5,446	\$5,469

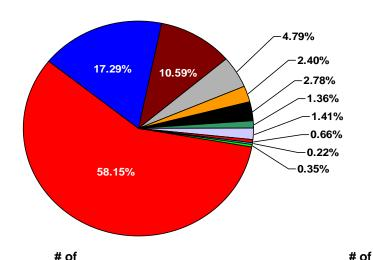
Participants Actively Deferring by Age Group



Age Group	3Q18	4Q18	1Q19	2Q19
25 & Under	480	264	602	616
26-35	2,852	2,578	3,057	3,151
36-45	3,930	3,856	4,022	4,062
46-55	3,993	4,025	3,914	3,978
56-65	2,845	3,130	2,640	2,655
66 & Older	313	484	264	280

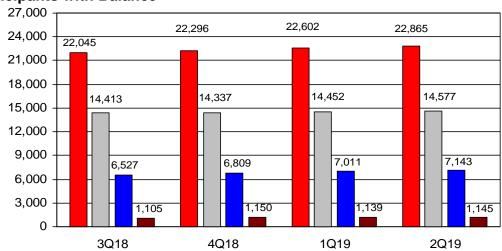
Participation Statistics (continued)

Participants with a Balance by Asset Range



	# O1		# 01		
	Participants	%		Participants	%
Under \$10,000	13,296	58.15%	\$150,000-\$199,999	311	1.36%
\$10,000-\$24,999	3,953	17.29%	\$200,000-\$299,999	323	1.41%
\$25,000-\$49,999	2,422	10.59%	\$300,000-\$399,999	152	0.66%
\$50,000-\$74,999	1,096	4.79%	\$400,000-\$499,999	50	0.22%
\$75,000-\$99,999	548	2.40%	Over \$500,000	79	0.35%
\$100,000-\$149,999	635	2.78%	Total	22,865	100%

Participants with Balance



	3Q18	4Q18	1Q19	2Q19
Total Plan Participants	22,045	22,296	22,602	22,865
Currently Contributing	14,413	14,337	14,452	14,577
Not Currently Contributing and not in Payout	6,527	6,809	7,011	7,143
Currently Receiving a Payout	1,105	1,150	1,139	1,145

Plan Number	Plan Name	Contribution	Not	Total
0037962001	NM-PERA NEW MEXICO SCHOOL FOR THE DEAF	23	Contributing 18	41
0037982001	NM-PERA VILLAGE OF CORONA	3	4	7
0037986001	NM-PERA COUNTY OF SIERRA	25		33
	NM-PERA COUNTY OF SIERRA NM-PERA CATRON COUNTY	25 4	8 2	
0037988001				6
0037989001	NM-PERA SAN JUAN COMMUNICATIONS AUTH	12	6	18
0037990001	NM-PERA VILLAGE OF MAGDALENA	1	1	2 14
0037991001	NM-PERA REGIONAL HOUSING AUTHORITY IV	11	3	
0037992001	NM-PERA VALENCIA COUNTY	21	9	30
0037993001	NM-PERA RIO ARRIBA COUNTY	48	14	62
0037994001	NM-PERA VILLAGE OF COLUMBUS	0	2	2
0037995001	NM-PERA CITY OF LAS CRUCES	569	150	719
0038129001	NM-PERA CITY OF PORTALES	14	12	26
0038130001	NM-PERA CITY OF TUCUMCARI	5	9	14
0038133001	NM-PERA CITY OF GALLUP	136	52	188
0038167001	NM-PERA SAN MIGUEL COUNTY	7	6	13
0038168001	NM-PERA GUADALUPE COUNTY	12	5	17
0038169001	NM-PERA OTERO COUNTY	54	34	88
0038170001	NM-PERA COUNTY OF SOUTHERN SANDOVAL	0	2	2
0038171001	NM-PERA TRUTH-CONSEQUENCES HOUSING AUTH	0	1	1
0038172001	NM-PERA CURRY COUNTY	16	9	25
0038355001	NM-PERA CITY OF ALAMOGORDO	128	53	181
0038356001	NM-PERA EDDY COUNTY	147	38	185
0038383001	NM-PERA CITY OF LAS VEGAS	40	21	61
0038384001	NM-PERA VILLAGE OF JEMEZ SPRINGS	1	0	1
0038385001	NM-PERA CITY OF BLOOMFIELD	17	20	37
0038386001	NM-PERA CENTRAL REGION EDUCATION CO-OP	4	7	11
0038389001	NM-PERA ELEPHANT BUTTE IRRIGATION DIST	28	10	38
0038390001	NM-PERA SANTA FE COUNTY	520	239	759
0038391001	NM-PERA CITY OF LOVINGTON	21	2	23
0038392001	NM-PERA VILLAGE OF SAN JON	3	0	3
0038393001	NM-PERA TOWN OF RED RIVER	11	1	12
0038394001	NM-PERA TOWN OF EDGEWOOD	4	5	9
0038395001	NM-PERA CHAVES COUNTY	96	61	157
0038537001	NM-PERA LUNA COMMUNITY COLLEGE	1	2	3
0038562001	NM-PERA PENASCO INDEPEND SCHOOL SYSTEM	0	1	1
0038563001	NM-PERA LAS VEGAS CITY SCHOOLS	0	3	3
0038564001	NM-PERA COUNTY OF GRANT	36	18	54
0038565001	NM-PERA LEA COUNTY	76	31	107
0038566001	NM-PERA N.M. INSTITUTE OF MINING & TECH	20	32	52
0038567001	NM-PERA QUAY COUNTY	7	5	12
0038568001	NM-PERA COUNTY OF LINCOLN	33	12	45
0038569001	NM-PERA CITY OF RATON	7	2	9
0038571001	NM-PERA NEW MEXICO HIGHLANDS UNIVERSITY	34	12	46
0038572001	NM-PERA CITY OF TRUTH OR CONSEQUENCES	6	3	9
0038573001	NM-PERA VILLAGE OF TULAROSA	2	2	4
0038574001	NM-PERA CITY OF GRANTS	18	22	40
0038710001	NM-PERA STATE OF NM DEPT OF FIN & ADMIN	7,391	5,023	12,414
0038711001	NM-PERA CARRIER TINGLEY HOSPITAL	0	1	1
0038712001	NM-PERA NEW MEXICO STATE FAIR COMM	0	17	17
0038714001	NM-PERA SANTA FE PUBLIC SCHOOLS	0	10	10

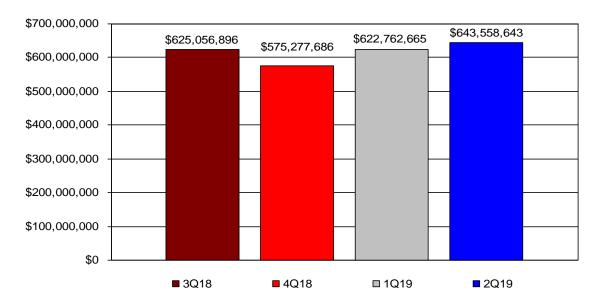
0038716001	NM-PERA CITY OF CARLSBAD	210	75	285
0038744001	NM-PERA TOWN OF SILVER CITY	65	28	93
0038745001	NM-PERA MORA COUNTY	0	20	2
0038746001	NM-PERA CITY OF HOBBS	165	88	253
0038747001	NM-PERA COLFAX COUNTY	4	1	5
0038749001	NM-PERA HIGH PLAINS REG. COOPERATIVE #3	1	7	8
0038750001	NM-PERA CENTRAL NM COMMUNITY COLLEGE CNM	93	121	214
0038752001	NM-PERA ROOSEVELT COUNTY	5	4	9
0038753001	NM-PERA VILLAGE OF RUIDOSO	10	2	12
0038932001	NM-PERA SANTA FE COMMUNITY COLLEGE	8	13	21
0038933001	NM-PERA TOWN OF TAOS	19	11	30
0038934001	NM-PERA LUNA COUNTY	75	37	112
0038935001	NM-PERA SANTA FE COUNTY HOUSING AUTH	0	3	3
0038936001	NM-PERA VILLAGE OF ANGEL FIRE	1	1	2
0038937001	NM-PERA MESILLA VALLEY PUBLIC HOUSING AUTHORITY	7	9	16
0038937001	NM-PERA NM REGION IX EDUCATION CO-OP	21	9	30
0038939001	NM-PERA CITY OF ARTESIA	24	16	40
0038939001	NM-PERA RUIDOSO DOWNS	7	8	15
0038943001	NM-PERA CITY OF SANTA FE	664	252	916
0038944001	NM-PERA VILLAGE OF CUBA	5	0	5
0038945001	NM-PERA VILLAGE OF CODA	6	0	6
0038947001	NM-PERA ALBUQUERQUE PUBLIC SCHOOLS	278	208	486
		3		13
0039093001	NM-PERA NO CENTRAL N.M. ECON DVPT DEPT	131	10	
0039094001	NM-PERA SAN JUAN COUNTY NM-PERA MCKINLEY COUNTY	33	54 13	185 46
0039095001 0039120001	NM-PERA MUCKINLEY COUNTY NM-PERA SOUTHWEST COUNCIL OF GOV	1	4	5
0039120001	NM-PERA CITY OF AZTEC	19	10	29
	NM-PERA CITY OF ALBUQUERQUE	756		
0039122001	NM-PERA VILLAGE OF LOS LUNAS	47	449	1,205
0039123001		6	18	65 9
0039124001	NM-PERA TOWN OF ESTANCIA NM-PERA ARCH HURLEY CONSERVANCY DISTRICT	0	3 1	1
0039127001		11		15
0039128001	NM-PERA CITY OF MORIARTY NM-PERA NM REGION IX HEADSTART	0	2	2
		_	3	3
0039130001	NM-PERA NEW MEXICO DCP NM-PERA SOCORRO COUNTY	<u>0</u> 5	10	15
0039131001	NM-PERA CITY OF EUNICE	14	0	14
0039132001	NM-PERA NORTH CENTRAL REG TRANSIT DIST	2	5	7
0039133001	NM-PERA TOWN OF MESILLA	8	1	9
0039134001	NM-PERA CITY OF SUNLAND PARK	26	9	
0039135001		13		35
0039287001	NM-PERA CITY OF SOCORRO		11	24
	NM-PERA CITY OF FARMINGTON	279	98	377
0039289001	NM-PERA CITY OF ESPANOLA	49	23	72
0039290001	NM-PERA SOUTHEASTERN N.M. ECON DEV DIST	0	4	22
0039315001	NM-PERA NORTHERN NEW MEXICO COLLEGE	11	11	
0039319001	NM-PERA VILLAGE OF CLOUDCROFT	-	0	1
0039320001	NM-PERA SCHOOL FOR THE BLIND & VIS IMPRD	28	6	34
0039680001	NM-PERA HIDALGO COUNTY	4	4	8
0040240001	NM-PERA DONA ANA COUNTY	279	79	358
0040320001	NM-PERA SANTA FE CIVIC HOUSING AUTHORITY	8	3	11
0040900001	NM-PERA VILLAGE OF QUESTA	5	2	7
0041240001	NM-PERA UNION COUNTY	6	0	6
0041800001	NM-PERA CITY OF SANTA ROSA	4	4	8

0042100001	NM-PERA VILLAGE OF TAOS SKI VALLEY	11	5	16
0042860001	NM-PERA SOCORRO SOIL AND WATER CONSERVATION DIST	2	0	2
0043080001	NM-PERA TAOS COUNTY	53	21	74
0043240001	NM-PERA SOUTH CENTRAL COUNCIL OF GOVERNMENTS	5	3	8
0043260001	NM-PERA NORTH CENTRAL SOLID WASTE AUTHORITY	12	7	19
0043960001	NM-PERA CITY OF DEMING	13	8	21
0044160001	NM-PERA TORRANCE COUNTY	19	5	24
0044340001	NM-PERA SANDOVAL COUNTY	31	15	46
0045300001	NM-PERA BERNALILLO COUNTY	1,036	325	1,361
0046584001	NM-PERA THE DISCIPLINARY BOARD - NM SUPREME COURT	3	0	3
0046830001	NM-PERA ELDORADO AREA WATER & SANITATION DISTRICT	0	1	1
0046850001	NM-PERA ALBUQUERQUE BERNALILLO CO WATER UTIL DIST	114	28	142
0046990001	NM-PERA GRANT COUNTY SOLID WASTE AUTHORITY	13	3	16
0048430001	NM-PERA TAOS SOIL & WATER CONSERVATION DIST	5	1	6
0049710001	NM-PERA EAST TORRANCE SWCD	1	0	1
0050230001	NM-PERA SANTA CLARA HOUSING AUTHORITY	0	1	1
0051770001	NM-PERA EMW GAS ASSOCIATION	6	1	7
0051930001	NM-PERA HARDING COUNTY	3	2	5
0052390001	NM-PERA REGIONAL EMERGENCY DISPATCH AUTHORITY	4	1	5
0052391001	NM-PERA VILLAGE OF SANTA CLARA	0	1	1
0052690001	NM-PERA VILLAGE OF MILAN	6	6	12
0053950001	NM-PERA ESTANCIA VALLEY SOLID WASTE AUTHORITY	5	0	5
0053951001	NM-PERA CITY OF ROSWELL	188	44	232
0054615001	NM-PERA CITY OF LORDSBURG	5	3	8
0054955001	NM-PERA TOWN OF SPRINGER	1	0	1
0054956001	NM-PERA DE BACA FAMILY PRACTICE CLINIC	2	0	2
0054994001	NM-PERA VILLAGE OF EAGLE NEST	1	0	1
0055157001	NM-PERA RATON PUBLIC SERVICE CO	3	0	3
0055236001	NM-PERA ALBUQUERQUE SIGN LANGUAGE ACADEMY	1	0	1
0055296001	NM-PERA CITY OF ELEPHANT BUTTE	1	1	2
0055855001	NM-PERA CORAL COMMUNITY CHARTER	1	2	3
0056075001	NM-PERA VILLAGE OF FORT SUMNER	5	0	5
0056457001	NM-PERA MARK ARMIJO ACADEMY	1	0	1
0056458001	NM-PERA MIDDLE RIO GRANDE CONSERVANCY DISTRICT	51	6	57
0056723001	NM-PERA VILLAGE OF PECOS	3	0	3
0057323001	NM-PERA EL VALLE DE LOS RANCHOS W AND S DIST	2	0	2
	Grand Total	14,636	8,226	22,862



Assets and Contributions Summaries

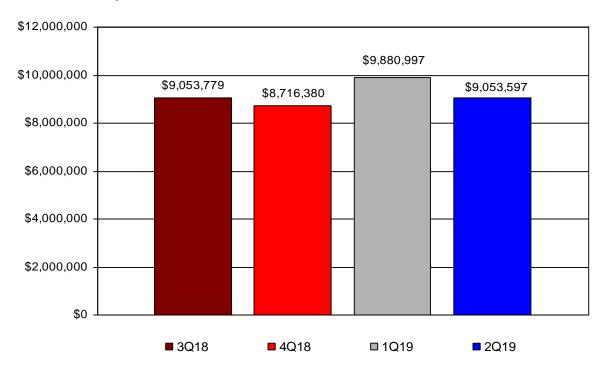
Assets by Investment Carrier



Carrier	3Q18	4Q18	1Q19	2Q19
Aegon/Monumental ULI (Cash Value)	\$352,232	\$349,639	\$346,724	\$334,819
Transamerica Assurance ULI (Cash Value)	\$548,840	\$562,006	\$519,484	\$501,473
New Mexico Deferred Compensation Mutual Funds, LifeCycle Portfolios, Stable Value Account, SDO, and Loans	\$624,155,824	\$574,366,041	\$621,896,457	\$642,722,350
Total Assets	\$625,056,896	\$575,277,686	\$622,762,665	\$643,558,643

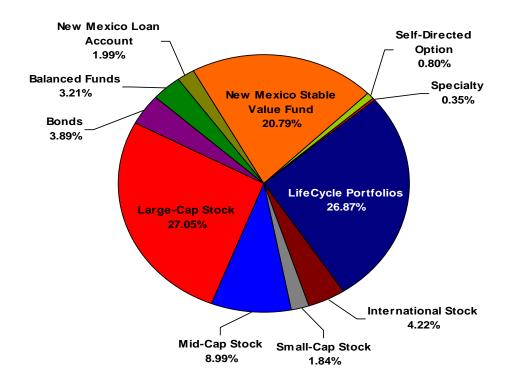
Assets and Contributions Summaries (continued)

Contributions by Investment Carrier



Carrier	3Q18	4Q18	1Q19	2Q19
Aegon/Monumental ULI	\$1,340	\$1,340	\$1,340	\$1,322
Transamerica Life ULI	\$1,586	\$1,582	\$1,496	\$1,453
New Mexico Deferred Compensation Mutual Funds, LifeCycle Portfolios, Stable Value Account, SDO, and Loans	\$9,050,854	\$8,713,459	\$9,878,161	\$9,050,821
Total Contributions	\$9,053,779	\$8,716,380	\$9,880,997	\$9,053,597

Assets by Asset Class Summary



Investment Option	2Q19	%
LifeCycle Portfolios	\$172,686,872	26.87%
International Stock	\$27,104,187	4.22%
Small-Cap Stock	\$11,822,950	1.84%
Mid-Cap Stock	\$57,761,077	8.99%
Large-Cap Stock	\$173,886,371	27.05%
Bonds	\$25,033,210	3.89%
Balanced Funds	\$20,615,172	3.21%
New Mexico Loan Account	\$12,813,595	1.99%
New Mexico Stable Value Fund	\$133,640,620	20.79%
Self-Directed Option	\$5,138,911	0.80%
Specialty	\$2,219,386	0.35%
Total Investments	\$642,722,350	100.00%

Assets by Asset Class Detail

Asset Class/Fund Name	3Q18	%	4Q18	%	1Q19	%	2Q19	%	2Q19 # of Participants
Asset Allocation									
Conservative Portfolio	\$40,384,963	6.47%	\$38,911,706	6.77%	\$40,763,983	6.55%	\$41,333,547	6.43%	2,099
LifeCycle 2020 Portfolio	\$2,965,801	0.48%	\$3,253,085	0.57%	\$3,638,415	0.59%	\$3,775,006	0.59%	283
LifeCycle 2025 Portfolio	\$50,494,093	8.09%	\$47,453,235	8.26%	\$51,152,947	8.23%	\$53,204,298	8.28%	3,117
LifeCycle 2030 Portfolio	\$3,671,367	0.59%	\$3,887,194	0.68%	\$4,578,860	0.74%	\$5,350,236	0.83%	656
LifeCycle 2035 Portfolio	\$29,878,712	4.79%	\$27,774,856	4.84%	\$30,926,404	4.97%	\$32,565,931	5.07%	2,923
LifeCycle 2040 Portfolio	\$3,609,753	0.58%	\$3,522,918	0.61%	\$4,272,028	0.69%	\$4,518,411	0.70%	805
LifeCycle 2045 Portfolio	\$16,968,975	2.72%	\$15,830,693	2.76%	\$17,885,456	2.88%	\$18,740,789	2.92%	2,301
LifeCycle 2050 Portfolio	\$1,910,041	0.31%	\$2,049,797	0.36%	\$2,611,129	0.42%	\$3,013,591	0.47%	1,024
LifeCycle 2055 Portfolio	\$8,671,076	1.39%	\$8,267,804	1.44%	\$9,455,635	1.52%	\$10,185,063	1.58%	2,682
Total	\$158,554,780	25.40%	\$150,951,288	26.28%	\$165,284,857	26.58%	\$172,686,872	26.87%	
Specialty									
INVESCO Global Real Estate Fund -R5	\$1,570,830	0.25%	\$1,467,357	0.26%	\$1,739,108	0.28%	\$1,835,043	0.29%	404
Principal Diversified Real Asset Fund - Institutional	\$460,175	0.23%	\$368,479		\$397,926		\$384,344		113
Total	\$2,031,004	0.07%	\$1,835,835		\$2,137,033		\$2,219,386		113
Total	\$2,031,004	0.33 /0	\$1,055,055	0.32 /6	\$2,137,033	0.54 /6	ΨZ,Z13,300	0.3376	
International Stock									
Aberdeen Emerging Markets Equity Fund Instl Class	\$2,356,494	0.38%	\$2,062,626	0.36%	\$2,321,062	0.37%	\$2,451,957	0.38%	445
American Funds - Europacific Growth Fund - R6	\$10,141,743	1.62%	\$8,576,705	1.49%	\$9,612,764	1.55%	\$10,096,661	1.57%	1,113
Fidelity Diversified International Fund (Class K)	\$11,085,009	1.78%	\$9,541,420	1.66%	\$10,544,139	1.70%	\$11,126,546	1.73%	1,424
Vanguard(R) Total International Stock Index Fund - Signal(TM) Shares	\$3,338,244	0.53%	\$3,040,183	0.53%	\$3,325,281	0.53%	\$3,429,023	0.53%	501
Total	\$26,921,490	4.31%	\$23,220,934	4.04%	\$25,803,245	4.15%	\$27,104,187	4.22%	
Small-Cap Stock									
DFA U.S. Small Cap Portfolio	\$13,180,960	2.11%	\$10,500,118	1.83%	\$11,891,003	1.91%	\$11,822,950	1.84%	1,791
Total	\$13,180,960	2.11%	\$10,500,118	1.83%	\$11,891,003	1.91%	\$11,822,950	1.84%	
Mid Con Otania									
Mid-Cap Stock Fidelity Low-Priced Stock (Class K)	\$8,576,485	1.37%	\$7,282,263	1.27%	\$8,259,441	1.33%	\$8,315,448	1.29%	909
Principal Mid Cap Blend Inst Fund	\$13,287,289	2.13%	\$11,450,093		\$13,270,722		\$14,836,577	2.31%	1,236
T. Rowe Price Inst Mid-Cap Equity Growth Fund	\$33,069,308	5.30%	\$28,705,372		\$33,018,380		\$34,609,052	5.38%	2.204
Total	\$54,933,082	8.80%	\$47,437,728		\$54,548,543		\$57,761,077	8.99%	2,204
Total	₩ 34,₹33,062	0.00 /0	ψ41,431,120	J.2U/0	φυ 4 ,υ40,υ43	J.11/0	φ31,101,011	J.33/0	!
Large-Cap Stock									
Dodge & Cox Stock Fund	\$33,568,552	5.38%	\$28,772,253	5.01%	\$31,613,583	5.08%	\$32,146,579	5.00%	2,123
Fidelity Contrafund (Class K)	\$53,582,685	8.58%	\$44,799,287	7.80%	\$51,257,347	8.24%	\$52,866,291	8.23%	2,493
Vanguard Institutional Index (Instl Shares)	\$90,265,273	14.46%	\$77,113,989	13.43%	\$86,590,517	13.92%	\$88,873,500	13.83%	3,403
Total	\$177,416,510	28.43%			\$169,461,447	27.25%	\$173,886,371	27.05%	

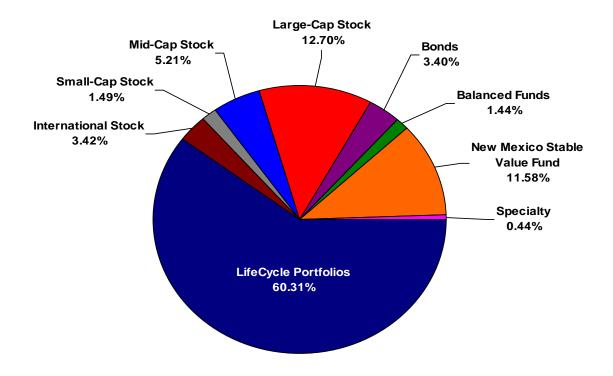
Total Plan Assets by Asset Class

Assets by Asset Class Detail

Asset Class/Fund Name	3Q18	%	4Q18	%	1Q19	%	2Q19	%	2Q19 # of Participants
Bonds									
Templeton Global Bond Fund - R6	\$2,833,562	0.45%	\$2,656,600	0.46%	\$2,956,535	0.48%	\$3,093,416	0.48%	385
Vanguard Inflation Protected Securities Fund - Institutional Shares	\$4,107,351	0.66%	\$4,116,294	0.72%	\$4,281,261	0.69%	\$4,423,547	0.69%	581
Vanguard Total Bond Market Index Institutional	\$15,555,325	2.49%	\$15,852,753	2.76%	\$16,701,610	2.69%	\$17,516,247	2.73%	1,495
Total	\$22,496,237	3.60%	\$22,625,647	3.94%	\$23,939,406	3.85%	\$25,033,210	3.89%	
Balanced Funds									
Oakmark Equity Income Inst Fund	\$20,941,386	3.36%	\$18,968,562	3.30%	\$20,287,988	3.26%	\$20,615,172	3.21%	1,762
Total	\$20,941,386	3.36%	\$18,968,562	3.30%	\$20,287,988	3.26%	\$20,615,172	3.21%	
Cash Equivalents									
New Mexico Loan Account	\$12,371,445	1.98%	\$12,487,560	2.17%	\$12,375,153	1.99%	\$12,813,595	1.99%	2,391
New Mexico Stable Value Fund	\$130,109,965	20.85%	\$131,145,905	22.83%	\$131,145,905	21.09%	\$133,640,620	20.79%	5,934
Total	\$142,481,410	22.83%	\$143,633,465	25.01%	\$143,521,058	23.08%	\$146,454,215	22.79%	
Self Directed Options									
Self Directed Brokerage Account	\$5,198,965	0.83%	\$4,506,934	0.78%	\$5,021,877	0.81%	\$5,138,911	0.80%	56
Total	\$5,198,965	0.83%	\$4,506,934	0.78%	\$5,021,877	0.81%	\$5,138,911	0.80%	

Total Plan Assets by Asset Class

Contributions by Asset Class Summary



	2Q19	
Investment Option	Contributions	%
LifeCycle Portfolios	\$5,458,120	60.31%
International Stock	\$309,328	3.42%
Small-Cap Stock	\$134,994	1.49%
Mid-Cap Stock	\$471,620	5.21%
Large-Cap Stock	\$1,149,860	12.70%
Bonds	\$307,823	3.40%
Balanced Funds	\$130,735	1.44%
New Mexico Stable Value Fund	\$1,048,370	11.58%
Specialty	\$39,970	0.44%
Total Investments	\$9,050,821	100.00%

Contributions by Asset Class Detail

Asset Class/Fund Name	3Q18	%	4Q18	%	1Q19	%	2Q19	%	2Q19 # of Participants
Asset Allocation									
Conservative Portfolio	\$705,637	7.80%	\$673,456	7.73%	\$742,660	7.73%	\$724,407	8.00%	1,110
LifeCycle 2020 Portfolio	\$148,755	1.64%	\$209,034	2.40%	\$218,086	2.40%	\$254,141	2.81%	196
LifeCycle 2025 Portfolio	\$1,314,710	14.53%	\$1,321,732	15.17%	\$1,459,443	15.17%	\$1,258,016		2,246
LifeCycle 2030 Portfolio	\$223,403	2.47%	\$273,383	3.14%	\$242,264	3.14%	\$245,220	2.71%	525
LifeCycle 2035 Portfolio	\$999,529	11.04%	\$867,906	9.96%	\$962,171	9.96%	\$983,826	10.87%	2,131
LifeCycle 2040 Portfolio	\$214,102	2.37%	\$234,996	2.70%	\$303,978	2.70%	\$256,444	2.83%	647
LifeCycle 2045 Portfolio	\$679,093	7.50%	\$661,527	7.59%	\$724,281	7.59%	\$750,922	8.30%	1,705
LifeCycle 2050 Portfolio	\$237,107	2.62%	\$247,520	2.84%	\$277,764	2.84%	\$288,068	3.18%	846
LifeCycle 2055 Portfolio	\$584,878	6.46%	\$589,619	6.77%	\$670,926	6.77%	\$697,076	7.70%	2,051
Total	\$5,107,214	56.43%	\$5,079,173	58.29%	\$5,601,574	58.29%	\$5,458,120	60.31%	•
Specialty									
INVESCO Global Real Estate Fund - R5	\$39,413	0.44%	\$33,881	0.39%	\$35,458	0.39%	\$32,563	0.36%	182
Principal Diversified Real Asset Fund - Institutional	\$7,043		\$6,935	0.08%	\$7,897		\$7,408		61
Total	\$46,456		\$40,817	0.47%	\$43,355		\$39,970		01
	, , , , , ,		* -7-		, -,		¥ / -		
International Stock									
Aberdeen Emerging Markets Equity Fund Instnl Class	\$45,057	0.50%	\$32,876	0.38%	\$47,784	0.38%	\$46,265	0.51%	192
American Funds - Europacific Growth Fund - R6	\$137,271	1.52%	\$109,703	1.26%	\$113,059	1.26%	\$96,928	1.07%	451
Fidelity Diversified International K	\$121,198	1.34%	\$99,971	1.15%	\$139,725		\$102,806		609
Vanguard(R) Total International Stock Index Fund - Signal (TM) Shares	\$73,263	0.81%	\$62,972	0.72%	\$67,892		\$63,329		247
Total	\$376,788	4.16%	\$305,523	3.51%	\$368,461	3.51%	\$309,328	3.42%	
	•	•	•			•			
Small-Cap Stock	1 4		*****						
DFA U.S. Small Cap Portfolio	\$185,535		\$141,399	1.62%	\$168,867		\$134,994		895
Total	\$185,535	2.05%	\$141,399	1.62%	\$168,867	1.62%	\$134,994	1.49%	
Mid-Cap Stock									
Fidelity Low Priced Stock Fund (Class K)	\$107,753	1.19%	\$105,779	1.21%	\$115,444	1.21%	\$107,282	1.19%	453
Principal Mid Cap Blend Inst Fund	\$112,162	1.24%	\$94,659	1.09%	\$112,400	1.09%	\$94,834	1.05%	573
T. Rowe Price Inst Mid-Cap Equity Growth Fund	\$285,801	3.16%	\$274,371	3.15%	\$312,274	3.15%	\$269,504	2.98%	1,033
Total	\$505,715		\$474,809	5.45%	\$540,118		\$471,620		•
Large-Cap Stock	#070 707	2.000/	COO4 704	0.000/	#070.000	0.000/	#007.000	0.000/	057
Dodge & Cox Stock Fund	\$278,737	3.08%	\$234,721	2.69%	\$279,069		\$237,802		957
Fidelity Contrafund (Class K)	\$401,004	4.43%	\$380,064	4.36%	\$439,662		\$395,231	4.37%	1,101
Vanguard Institutional Index (Instl Plus Shares)	\$554,741	6.13%	\$533,794	6.13%	\$584,387		\$516,827	5.71%	1,247
Vanguard Institutional Index (Instl Shares)	\$0		\$0	0.00%	\$0		\$0		0
Total	\$1,234,482	13.64%	\$1,148,578	13.18%	\$1,303,119	13.18%	\$1,149,860	12.70%	

Total Contributions by Asset Class

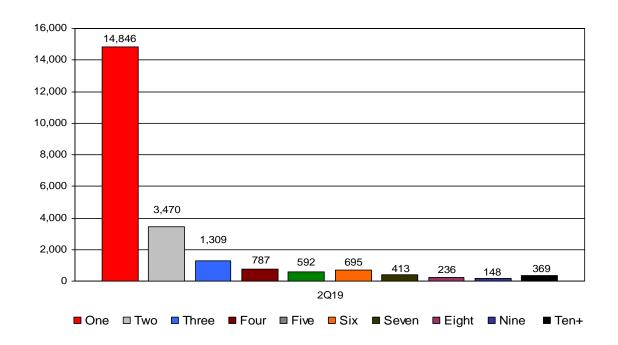
Contributions by Asset Class Detail

Asset Class/Fund Name	3Q18	%	4Q18	%	1Q19	%	2Q19	%	2Q19 # of Participants
Bonds									
Templeton Global Bond Fund - R6	\$39,618	0.44%	\$34,409	0.39%	\$37,816	0.39%	\$32,760	0.36%	173
Vanguard Inflation Protected Securities Fund -Institutional Shares	\$65,278	0.72%	\$51,758	0.59%	\$62,673	0.59%	\$53,946	0.60%	262
Vanguard Total Bond Market Index Fund Inst	\$253,245	2.80%	\$217,043	2.49%	\$252,997	2.49%	\$221,117	2.44%	650
Total	\$358,141	3.96%	\$303,210	3.48%	\$353,485	3.48%	\$307,823	3.40%	
Balanced Funds Oakmark Equity Income Inst Fund	\$163,596	1.81%	\$135,281	1.55%	\$167,612	1.55%	\$130,735	1.44%	739
Total	\$163,596	1.81%	\$135,281	1.55%	\$167,612	1.55%	\$130,735	1.44%	
Cash Equivalents									
New Mexico Stable Value Fund	\$1,072,926	11.85%	\$1,084,669	12.45%	\$1,331,570	12.45%	\$1,048,370	11.58%	2,394
Total	\$1,072,926	11.85%	\$1,084,669	12.45%	\$1,331,570	12.45%	\$1,048,370	11.58%	
Grand Total	\$0.050.054	4000/	€0.740.4E0	4000/	¢0.070.404	4000/	¢0.050.004	4000/	<u> </u>
Granu rotai	\$9,050,854	100%	\$8,713,459	100%	\$9,878,161	100%	\$9,050,821	100%	

Total Contributions by Asset Class

Investment Summary

Investment Diversification - All Participants by Number of Funds

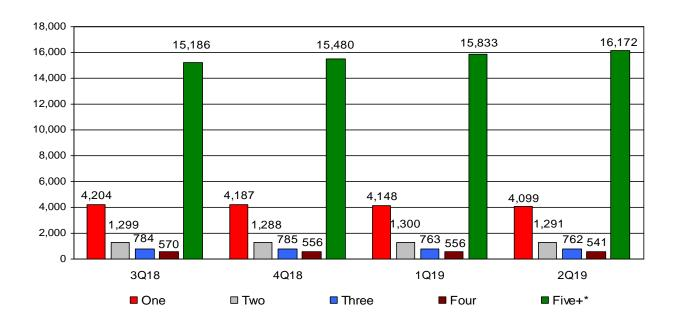


Number of Funds	# of Participants 3Q18	%	# of Participants 4Q18	%	# of Participants 1Q19	%	# of Participants 2Q19	%
One	13,998	63.49%		63.85%	14,580	64.50%		64.93%
Two	3,487	15.82%	3,503	15.71%	3,492	15.45%	3,470	15.18%
Three	1,287	5.84%	1,297	5.82%	1,293	5.72%	1,309	5.72%
Four	808	3.67%	791	3.55%	773	3.42%	787	3.44%
Five	611	2.77%	607	2.72%	610	2.70%	592	2.59%
Six	720	3.27%	713	3.20%	701	3.10%	695	3.04%
Seven	400	1.81%	407	1.83%	408	1.81%	413	1.81%
Eight	255	1.16%	252	1.13%	247	1.09%	236	1.03%
Nine	152	0.69%	149	0.67%	151	0.67%	148	0.65%
Ten+	328	1.49%	342	1.53%	348	1.54%	369	1.61%
Participants with Only Monumental, Transamerica, or any combination of same.	O	0.00%	0	0.00%	0	0.00%	0	0.00%
Total # of	Ů	2.0070		2.0070	, ,	2.0070	Ů	2.0070
Participants*	22,046	100%	22,296	100%	22,603	100%	22,865	100%

 $^{^{\}star} \, \text{Total \# of participants includes those using one or more LifeCycle Portfolios.} \,\, \text{One LifeCycle Portfolio equals one fund.} \,\,$

Investment Summary

Investment Diversification - All Participants by Number of Asset Classes

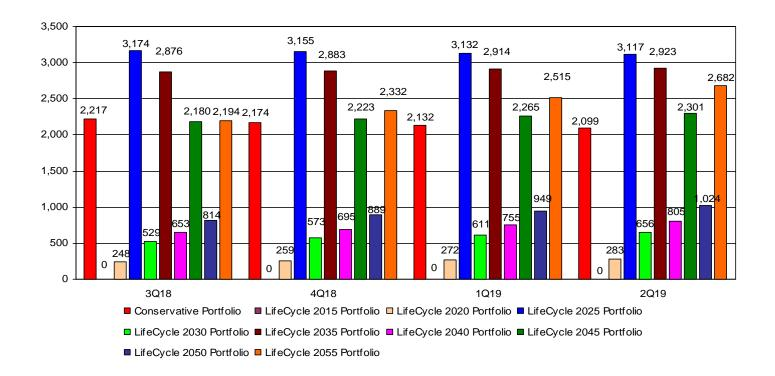


Number of Asset Classes	# of Participants 3Q18	%	# of Participants 4Q18	%	# of Participants 1Q19	%	# of Participants 2Q19	%
One	4,204	19.07%	4,187	18.78%	4,148	18.35%	4,099	17.93%
Two	1,299	5.89%	1,288	5.78%	1,300	5.75%	1,291	5.65%
Three	784	3.56%	785	3.52%	763	3.38%	762	3.33%
Four	570	2.59%	556	2.49%	556	2.46%	541	2.37%
Five+*	15,186	68.89%	15,480	69.43%	15,833	70.06%	16,172	70.73%
Total # of Participants	22,043	100%	22,296	100%	22,600	100%	22,865	100%

^{*}Participants taking advantage of LifeCycle Portfolios are captured as investing in 5+ asset classes.

Investment Summary (continued)

Investment Diversification - Participants Using LifeCycle Portfolios to Achieve Diversification



	# of	# of	# of	# of
Fund	Participants	Participants	Participants	Participants
	3Q18	4Q18	1Q19	2Q19
Conservative Portfolio	2,217	2,174	2,132	2,099
LifeCycle 2015 Portfolio	0	0	0	0
LifeCycle 2020 Portfolio	248	259	272	283
LifeCycle 2025 Portfolio	3,174	3,155	3,132	3,117
LifeCycle 2030 Portfolio	529	573	611	656
LifeCycle 2035 Portfolio	2,876	2,883	2,914	2,923
LifeCycle 2040 Portfolio	653	695	755	805
LifeCycle 2045 Portfolio	2,180	2,223	2,265	2,301
LifeCycle 2050 Portfolio	814	889	949	1,024
LifeCycle 2055 Portfolio	2,194	2,332	2,515	2,682
Total # of Participants*	14,885	15,183	15,545	15,890

^{*} Total reflects duplicate counts for participants invested in more than one LifeCycle Portfolio.



Investment Performance Report

Investment returns annualized as of June 30, 2019

Your employer's deferred compensation plan offers a broad portfolio of investment options. As a participant, you decide how to distribute your deferrals and invested assets among these options.

It's natural to want to know how your investments are doing over time. This performance report shows how the options in the Plan have performed over a series of time periods.

Fees and Expenses:

ADMINISTRATOR'S FEE: If applicable, an annualized (approx \$30) administrator's fee may be charged in addition to a 0.135% annual plan asset fee, which, if reflected, would reduce the performance shown.

GROSS EXPENSE RATIO: Gross expense ratios represent the fund's total operating expenses expressed as a percentage of the assets held in the fund. Your expenses may be less than the gross expense ratio. For more information about gross expense ratios, read the fund's prospectus.

PROVIDER FEES or REIMBURSEMENTS: Are used to offset administrative expenses.

SHORT-TERM TRADE FEES: Some funds may impose a short-term trade fee. Some funds may be subject to a trade-restriction policy. This information is explained in the underlying prospectus.

INVESTMENT OPTION ("FUND") FEES: The returns are reported after the fees that the fund manager charges have been applied, but do not reflect plan administration fees.

Don't count on numbers alone

If you see something you'd like to know more about, ask your Nationwide representative.



Questions?

866-827-6639



www.newmexico457dc.com



State of NM PERA Deferred Compensation Plan

Investment returns annualized as of June 30, 2019

What to look for in this table

The following are the annualized percentage changes in net assets (with capital gains and income dividends reinvested) for the funds under the Plan, for the respective periods ending

June 30, 2019. Investing involves market risk, including the possible loss of principal. Included with each

The results shown represent past performance and do not represent expected future performance or experience. Past performance does not guarantee future results. Investment return and principal value of an investment will fluctuate so that an investor's shares, when redeemed, may be worth more or less than their original cost. Current performance may be lower or higher than the data quoted. Performance data current to the most recent month-end may be obtained by visiting: www.newmexico457dc.com.

Please consider the fund's investment objectives, risks, and charges and expenses carefully before investing. Both the underlying fund prospectuses and informational brochure contain this and other important information, and are available by calling 866-827-6639. Read carefully before investing.

Ticker	Investment Options	YTD	1 Year	3 Year	5 Year	10 Year	Since Inception	Inception Date	Gross Expense Ratio	Gross Cost per \$1000
Asset Class:	Asset Allocation									
These funds	are designed to provide diversification and asset allocation acr	oss severa	al types of	investme	ents and	asset class	ses. Because they prima	rily invest in underlyin	g funds, their expense	ratio includes a
proportiona	te share of the applicable fees and expenses of the underlying f	unds. The	re is no gu	iarantee i	that targ	et date fu	nds will provide enough	income for retiremen	t.	
N/A	New Mexico Conservative Portfolio	7.59%	5.72%	5.00%	3.45%	5.17%	4.30%	2/24/2005	0.37%	\$ 3.70
N/A	New Mexico LifeCycle 2020 Portfolio	8.52%	5.80%	6.06%	N/A	N/A	6.66%	5/13/2016	0.38%	\$ 3.80
N/A	New Mexico LifeCycle 2025 Portfolio	10.53%	6.28%	7.45%	4.89%	8.65%	5.31%	2/24/2005	0.37%	\$ 3.70
N/A	New Mexico Life Cycle 2030 Portfolio	11.89%	6.60%	8.36%	N/A	N/A	8.98%	5/13/2016	0.40%	\$ 4.00
N/A	New Mexico LifeCycle 2035 Portfolio	12.83%	6.62%	9.04%	5.59%	9.48%	5.99%	2/24/2005	0.43%	\$ 4.30
N/A	New Mexico LifeCycle 2040 Portfolio	13.46%	6.60%	9.38%	N/A	N/A	9.82%	5/13/2016	0.44%	\$ 4.40
N/A	New Mexico LifeCycle 2045 Portfolio	13.83%	6.58%	9.67%	5.86%	10.40%	6.58%	2/24/2005	0.43%	\$ 4.30
N/A	New Mexico LifeCycle 2050 Portfolio	14.14%	6.60%	9.85%	N/A	N/A	9.82%	5/13/2016	0.43%	\$ 4.30
N/A	New Mexico LifeCycle 2055 Portfolio	14.24%	6.49%	9.98%	6.00%	10.57%	5.07%	5/18/2007	0.44%	\$ 4.40
Asset class:	Specialty									
Funds that i	nvest in a concentrated sector or focus on a relatively small nur	nber of se	curities m	ay be sub	ject to g	reater vol	atility than a more dive	rsified investment.		
Funds that f	focus on real estate investing are sensitive to economic and bus	iness cycle	es, changii	ng demog	raphic p	atterns an	d governent actions.			
IGREX	Invesco Global Real Estate Fund - Class R5	15.64%	8.78%	5.56%	4.99%	10.20%	6.32%	4/29/2005	0.92%	\$ 9.20
PDRDX	Principal Diversified Real Asset Fund - Institutional	10.33%	0.58%	4.10%	-0.61%	N/A	3.76%	03/16/2010	0.95%	\$ 9.50
Asset Class:	International									
Internation	al/emerging markets funds involve risks not associated with inv	esting sole	ely in the l	U.S., such	as curre	ncy fluctuo	ation, political risk, diffe	erences in accounting o	and the	
	lability of information.	9	,			, ,		3		
								_ //		
ABEMX	Aberdeen Emerging Markets Equity Fund - Institutional Class	14.82%	10.15%	8.19%	2.32%	7.55%	5.85%	5/11/2007	1.14%	\$ 11.40
RERGX	EuroPacific Growth Fund® - Class R6	17.59%	1.91%	10.84%	4.45%	8.15%	10.85%	4/16/1984	0.49%	\$ 4.90
FDIKX	Fidelity® Diversified International Fund - Class K	17.80%	2.64%	8.79%	3.48%	7.80%	8.11%	12/27/1991	0.69%	\$ 6.90
	Vanguard® Total International Stock Index Fund -			/			. =/	11/00/0010	0.000/	
VTSNX	Institutional Shares	13.29%	0.62%	8.98%	2.34%	N/A	4.70%	11/29/2010	0.08%	\$ 0.80
				I						

Ticker	Investment Options	YTD	1 Year	3 Year	5 Year	10 Year	Since Inception	Inception Date	Gross Expense Ratio	Gross Co	ost per \$1000
Funds inves	ting in stocks of small or emerging companies may have less liq	uidity thai	n those in	vesting in	larger, e	established	d companies and may b	e subject to greater pri	ce volatility and risk th	an the over	all
DFSTX	DFA U.S. Small Cap Portfolio	14.59%	-5.53%	9.81%	6.09%	13.99%	10.16%	03/19/1992	0.37%	\$	3.70
Asset Class:	Mid-Cap Stocks										
FLPKX	Fidelity® Low-Priced Stock Fund - Class K	12.04%	-0.84%	9.44%	6.11%	12.96%	13.20%	12/27/1989	0.53%	\$	5.30
PCBIX	Principal Mid-Cap Blend Fund - Institutional Class	30.35%	18.12%	17.27%	12.57%	17.49%	11.12%	12/06/2000	0.69%	\$	6.90
PMEGX	T. Rowe Price Institutional Mid-Cap Equity Growth Fund	25.41%	16.66%	17.52%	13.56%	17.68%	12.54%	7/31/1996	0.61%	\$	6.10
Asset Class:	Large-cap Stocks										
DODGX	Dodge & Cox Stock Fund	13.15%	4.14%	14.43%	8.26%	14.04%	11.02%	01/04/1965	0.52%	\$	5.20
FCNKX	Fidelity Contrafund - Class K	20.86%	8.03%	17.92%	12.64%	15.54%	12.58%	05/17/1967	0.73%	\$	7.30
VIIIX	Vanguard® Institutional Index Fund - Institutional Plus Shares	18.54%	10.41%	14.17%	10.70%	14.70%	7.52%	7/7/1997	0.02%	\$	0.20
Asset Class:	Balanced										
OAKBX	Oakmark Equity and Income Fund (The) - Class I	12.54%	4.63%	9.30%	4.94%	8.72%	9.84%	11/01/1995	0.88%	\$	8.80
Asset Class:	Bonds										
Bond funds	have the same interest rate, inflation and credit risks that are a	ssociated	with the u	underlyin	g bonds d	owned by	the fund.				
Funds that i	nvest in high-yield securities are subject to greater credit risk a	nd price flu	uctuations	s than fur	ds that i	nvest in hi	gher-quality securities.				
VIPIX	Vanguard Inflation Protected Securities Fund-Institutional Shares	6.09%	4.70%	1.92%	1.72%	3.59%	3.93%	12/12/2003	0.07%	\$	0.70
FBNRX	Templeton Global Bond Fund - Class R6	2.82%	5.69%	4.73%	1.64%	5.03%	7.50%	9/18/1986	0.67%	\$	6.70
	Vanguard® Total Bond Market Index Fund - Institutional	6.12%	7.87%	2.23%	2.90%	3.84%	5.13%	9/18/1995	0.04%	Ļ	0.40
VBTIX	Shares	0.12/0	7.07/0	2.23/0	2.90%	3.04/0	3.13%	9/ 10/ 1993	0.04%	Ą	0.40
Asset Class:	Short-term Investments										
Because the	value of the securities held by stable value funds will fluctuate,	there is t	he risk tho	at an inve	stor will	lose mone	y investing in stable va	lue funds.			
N/A	New Mexico Stable Value Fund	1.22%	2.37%	2.01%	1.78%	1.66%	2.57%	9/24/2003	0.42%	\$	4.20

Ownership Rights

© 2014, Nationwide Retirement Solutions. Nationwide, the Nationwide framemark and On Your Side are service marks of Nationwide Mutual Insurance Company. Nationwide representatives are Registered Representatives of Nationwide Investment Services Corporation: Member FINRA. In MI only, Nationwide Investment Svcs. Corporation. Fund category and gross expense ratio data provided by Morningstar®. The Morningstar information contained herein: (1) is proprietary to Morningstar and/or its content providers; (2) may not be copied or distributed; and (3) is not warranted to be accurate, complete or timely. Neither Morningstar nor its content providers are responsible for any damages or losses arising from any use of this information. Although data is gathered from reliable sources, data accuracy and completeness cannot be guaranteed. Gross expense ratio data is as of the last date of the month prior to quarter end.

NRX-0319NM-NM.0314

Fee Summary

Quarterly Fee Reconciliation - Nationwide

REVENUES		3Q2018		4Q2018		1Q2019		2Q2019
PARTICIPANT REVENUES								
Asset / Admin Fee Amount Collected*								
Asset / Admin Fee Amount Collected**	\$	293,247.54	\$	292,849.02			\$	303,811.41
Asset / Admin Fee Amount Collected***					\$	308,398.78		
PRODUCT PROVIDER REVENUES								
Per Participant Rebate								
12b-1 and Sub TA Fees	\$	32,507.41	\$	30,314.91	\$	30,815.41	\$	31,936.08
Fidelity Sub TA Fees	\$	-	\$	-	\$	-	\$	-
Total Product Provider Revenues	\$	32,507.41	\$	30,314.91	\$	30,815.41	\$	31,936.08
GRAND TOTAL REVENUES	\$	325,754.95	\$	323,163.93	\$	339,214.19	\$	335,747.49
PAYMENTS								
NATIONWIDE RETIREMENT SOLUTIONS FEE								
Active Participants								
Per Participant Fee (Adminitrator fee)	\$	13.00	\$	13.00	\$	13.00	\$	13.00
Number of Participants collected from		21,220		21,506		21,946		22,214
Total Administrator fee	\$	275,860.00	\$	279,578.00	\$	285,298.00	\$	288,782.00
Terminated Participants								
Per Participant Fee (Prorated)								
Number of Participants collected from								
Total participant Fees Collected								
Total Participant Fees Due Nationwide	\$	275,860.00	\$	279,578.00	\$	285,298.00	\$	288,782.00
MEKETA CONSULTING FEE	\$	21,250.00	\$	21,250.00	\$	21,250.00	\$	21,250.00
PERA PAYMENT FOR EXPENSES	\$	20,500.00	\$	20,500.00	\$	20,500.00	\$	26,600.00
FLNA FATMILINT FOR EXPLINACES	φ	20,300.00	ψ	20,300.00	ψ	20,300.00	Ψ	20,000.00
GRAND TOTAL PAYMENT	\$	317,610.00	\$	321,328.00	\$	327,048.00	\$	336,632.00
EXCESS REVENUE ACCOUNT	\$	8,144.95	\$	1,835.93	\$	12,166.19	\$	(884.51
SURPLUS/SHORTAGE	\$	(9,369.03)	\$	(7,533.10)	\$	4,633.09	\$	3,748.58

^{*} Asset/Admin fee began 3rd qtr 2017. Admin fee of \$7.50 per quarter and a basis point fee of 13.5 (.135%) not to exceed \$18.50 per quarter per participant.

^{**} Asset/Admin adjustment began 3rd qtr 2018. Admin fee of \$8.50 per quarter and a basis point fee of 13.5 (.135%) not to exceed \$17.50 per quarter per participant.

^{***} Asset/Admin adjustment began 1st qtr 2019. Admin fee of \$9.00 per quarter and a basis point fee of 13.5 (.135%) not to exceed \$17.00 per quarter per participant.